

Super Racing Weekend - Portimão

Autódromo Internacional do Algarve

HISTORIC ENDURANCE

17 - 19 July 2020

Laps and Sector Times - Race 2

Autodromo Internacional Algarve - 4652 mtr.

3 Manuel Ferrão										Ford Cortina Lotus									
lap	Sect-1	Speed	Sect-2	Speed	Sect-3	Speed	TopSpeed	laptime	pit	lap	Sect-1	Speed	Sect-2	Speed	Sect-3	Speed	Topspeed	laptime	pit
1	56.616		50.511	85.3	57.468		147.7	2:46.687		11	50.071		52.215	80.5	Pit In		169.0	2:45.380	
2	49.790		<u>49.876</u>	82.8	57.272		172.8	2:36.938		12	Pit Out		51.134	81.0	56.368			4:06.853	
3	50.498		50.297	<u>87.4</u>	57.669		171.4	2:38.464		13	49.823		53.089	71.1	56.994		166.2	2:39.906	
4	50.226		50.862	83.7	56.502		164.6	2:37.590		14	49.556		51.841	81.3	57.071		168.5	2:38.468	
5	49.748		50.701	81.5	56.620		171.7	2:37.069		15	50.336		51.651	83.9	57.399		168.0	2:39.386	
6	<u>49.212</u>		50.425	80.5	<u>56.285</u>		172.0	<u>2:35.922</u>		16	51.224		51.424	81.6	57.803		162.4	2:40.451	
7	50.252		50.976	81.2	56.467		166.9	2:37.695		17	50.359		52.264	84.2	56.801		171.2	2:39.424	
8	50.012		52.260	79.4	56.972		<u>175.6</u>	2:39.244		18	50.793		51.482	79.7	57.959		170.6	2:40.234	
9	49.708		51.049	77.2	57.449		169.5	2:38.206		19	51.176		52.437	81.1	57.237		163.9	2:40.850	
10	49.461		51.383	82.1	57.169		170.3	2:38.013		20									

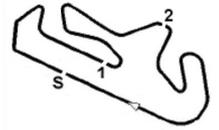
12 Francois Guerin										Porsche 356									
lap	Sect-1	Speed	Sect-2	Speed	Sect-3	Speed	TopSpeed	laptime	pit	lap	Sect-1	Speed	Sect-2	Speed	Sect-3	Speed	Topspeed	laptime	pit
1	56.558		51.874	85.2	58.505		136.7	2:49.714		9	49.913		50.228	81.3	56.603		164.1	2:36.744	
2	49.842		50.387	<u>86.0</u>	57.211		<u>169.5</u>	2:37.440		10	51.018		50.270	84.0	Pit In		166.7	2:45.383	
3	50.194		50.720	81.2	56.867		168.0	2:37.781		11	Pit Out		51.091	80.4	57.305			4:22.533	
4	49.897		<u>50.021</u>	81.9	57.053		167.7	2:36.971		12	50.038		50.760	83.7	57.000		167.4	2:37.798	
5	50.458		50.403	82.9	57.226		167.7	2:38.087		13	49.813		50.390	85.6	57.291		167.2	2:37.494	
6	50.623		51.401	80.0	57.552		158.8	2:39.576		14	50.224		50.083	81.2	57.083		166.2	2:37.390	
7	50.581		51.842	80.1	57.702		164.4	2:40.125		15	<u>49.684</u>		51.921	80.1	Pit In		164.1	2:59.369	
8	50.115		50.247	83.7	<u>56.214</u>		165.4	<u>2:36.576</u>		16									

14 Mira Gomes-Afoito										Lotus Seven									
lap	Sect-1	Speed	Sect-2	Speed	Sect-3	Speed	TopSpeed	laptime	pit	lap	Sect-1	Speed	Sect-2	Speed	Sect-3	Speed	Topspeed	laptime	pit
1			43.257	93.4	50.069		166.4	2:22.180		12	42.768		42.043	<u>105.7</u>	Pit In		190.1	2:19.875	
2	44.493		43.136	99.3	49.776		<u>200.7</u>	2:17.405		13	Pit Out		44.729	94.6	51.439			3:53.599	
3	<u>42.046</u>		42.483	94.9	47.723		192.2	<u>2:12.252</u>		14	45.019		44.751	93.9	50.958		185.2	2:20.728	
4	42.316		<u>41.701</u>	102.0	48.558		190.1	2:12.575		15	45.858		44.978	96.8	51.083		186.9	2:21.919	
5	42.679		42.740	93.0	47.696		191.2	2:13.115		16	45.374		44.807	94.2	51.864		188.8	2:22.045	
6	42.319		42.578	102.1	48.101		191.8	2:12.998		17	45.650		45.145	97.8	51.305		185.2	2:22.100	
7	42.843		43.158	94.8	47.991		192.9	2:13.992		18	46.106		44.289	96.3	51.065		187.2	2:21.460	
8	42.641		42.605	99.9	48.342		191.5	2:13.588		19	45.626		45.437	93.8	51.418		180.9	2:22.481	
9	42.957		43.168	97.5	48.216		190.8	2:14.341		20	45.405		44.110	96.3	50.343		188.5	2:19.858	
10	43.396		42.834	100.1	48.749		189.8	2:14.979		21	44.552		45.068	99.4	50.339		186.9	2:19.959	
11	42.957		43.249	98.4	<u>47.685</u>		188.5	2:13.891		22	45.059		44.067	97.0	49.913		180.3	2:19.039	

33 S. Coutinho - Bethencourt										BMW 2800CS									
lap	Sect-1	Speed	Sect-2	Speed	Sect-3	Speed	TopSpeed	laptime	pit	lap	Sect-1	Speed	Sect-2	Speed	Sect-3	Speed	Topspeed	laptime	pit
1								2:36.341		12								<u>2:00.334</u>	
2								2:45.051		13								2:18.651	
3								2:18.032		14								2:18.251	
4								2:27.874		15								2:16.302	
5								2:29.590		16								2:16.830	
6								2:27.858		17								2:16.039	
7								2:28.515		18								2:14.162	
8								2:29.333		19								2:19.698	
9								2:56.897		20								2:16.308	
10	Pit Out		Pit In		Pit In			3:42.130		21								2:17.260	
11								2:33.653		22									

47 Diaz-Rincón - Santos										Alfa Romeo GTAm									
lap	Sect-1	Speed	Sect-2	Speed	Sect-3	Speed	TopSpeed	laptime	pit	lap	Sect-1	Speed	Sect-2	Speed	Sect-3	Speed	Topspeed	laptime	pit
1	51.362		45.387	94.0	51.183		159.3	2:27.932		12	45.201		45.685	94.4	Pit In		192.9	2:29.126	
2	45.733		46.367	89.7	50.876		188.5	2:22.976		13	Pit Out		47.450	88.0	52.353			3:56.472	
3	45.351		45.713	93.9	51.651		186.2	2:22.715		14	46.354		48.454	92.2	51.837		185.9	2:26.645	
4	45.424		45.750	93.5	51.244		<u>194.9</u>	2:22.418		15	46.234		46.729	94.6	52.574		185.2	2:25.537	
5	47.142		46.910	87.0	51.139		186.5	2:25.191		16	45.553		46.992	97.9	52.397		187.5	2:24.942	
6	46.567		<u>45.033</u>	94.9	53.455		188.5	2:25.055		17	45.693		45.887	96.0	51.587		180.3	2:23.167	
7	<u>45.116</u>		45.871	95.7	<u>50.615</u>		190.8	2:21.602		18	45.732		46.111	95.4	51.532		189.1	2:23.375	





Super Racing Weekend - Portimão

Autódromo Internacional do Algarve

HISTORIC ENDURANCE

17 - 19 July 2020

Laps and Sector Times - Race 2

Autodromo Internacional Algarve - 4652 mtr.

8	45.982	46.044	91.4	50.812	189.5	2:22.838	19	46.122	45.727	98.8	50.894	192.9	2:22.743
9	45.472	45.961	102.7	51.444	191.8	2:22.877	20	45.360	45.162	100.1	51.074	188.8	<u>2:21.596</u>
10	45.780	45.523	95.3	50.727	188.8	2:22.030	21	46.437	45.341	94.4	51.273	186.2	2:23.051
11	45.811	46.247	<u>103.0</u>	50.848	186.5	2:22.906	22						

48 Ferreira - Carvalho										Ford Escort RS1600									
lap	Sect-1	Speed	Sect-2	Speed	Sect-3	Speed	TopSpeed	laptime	pit	lap	Sect-1	Speed	Sect-2	Speed	Sect-3	Speed	Topspeed	laptime	pit
1	47.639		44.588	93.6	49.109		174.8	2:24.033		12	<u>41.534</u>		<u>41.966</u>	92.5	48.502		<u>206.5</u>	2:12.002	
2	44.205		43.249	96.3	49.069		194.2	2:16.523		13	41.921		42.308	83.3	48.156		206.1	2:12.385	
3	43.747		43.183	92.2	50.340		189.8	2:17.270		14	42.119		42.804	95.2	48.023		<u>206.5</u>	2:12.946	
4	43.095		42.812	<u>97.6</u>	49.550		189.5	2:15.457		15	41.604		41.998	95.9	47.949		206.1	<u>2:11.551</u>	
5	44.252		44.003	95.2	49.750		189.1	2:18.005		16	41.558		42.640	87.9	48.309		204.5	2:12.507	
6	43.814		43.342	95.3	49.244		192.5	2:16.400		17	41.655		42.344	90.5	47.908		205.7	2:11.907	
7	43.562		45.495	95.2	49.348		196.4	2:18.405		18	41.955		42.574	90.5	49.009		203.4	2:13.538	
8	42.982		43.031	90.2	49.639		192.5	2:15.652		19	42.229		42.541	87.8	48.248		199.6	2:13.018	
9	43.809		43.667	93.2	Pit In		192.5	2:26.274		20	42.423		42.939	95.3	49.032		203.0	2:14.394	
10	Pit Out		42.653	96.9	47.852			3:47.347		21	42.547		44.335	88.6	50.001		199.6	2:16.883	
11	42.520		42.854	96.0	<u>47.594</u>		204.9	2:12.968		22	44.687		45.232	87.4	49.798		184.6	2:19.717	

55 Luis Tojeiro										Lotus Elan									
lap	Sect-1	Speed	Sect-2	Speed	Sect-3	Speed	TopSpeed	laptime	pit	lap	Sect-1	Speed	Sect-2	Speed	Sect-3	Speed	Topspeed	laptime	pit
1	51.007		46.549	82.4	51.871		158.4	2:32.029		5	46.883		46.464	89.9	52.178		182.4	2:25.525	
2	45.557		46.371	85.5	51.883		180.0	2:23.811		6	45.727		45.558	84.3	52.951		182.4	2:24.236	
3	45.796		<u>44.157</u>	<u>95.7</u>	50.960		183.1	2:20.913		7	45.117		45.980	91.1	53.355		182.4	2:24.452	
4	<u>44.767</u>		44.813	88.3	<u>50.885</u>		<u>183.4</u>	<u>2:20.465</u>		8									

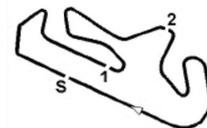
56 Costa - Gil										Ford Mustang									
lap	Sect-1	Speed	Sect-2	Speed	Sect-3	Speed	TopSpeed	laptime	pit	lap	Sect-1	Speed	Sect-2	Speed	Sect-3	Speed	Topspeed	laptime	pit
1	1:00.615		46.921	103.1	53.222			2:40.758		6	44.529		45.461	105.3	51.592		201.9	2:21.582	
2	44.261		45.242	102.2	<u>50.450</u>		199.3	2:19.953		7	44.118		<u>44.857</u>	104.1	50.798		200.4	<u>2:19.773</u>	
3	<u>43.654</u>		45.130	102.3	51.071		206.1	2:19.855		8	44.574		46.079	101.3	50.932		195.3	2:21.585	
4	44.041		45.931	99.9	50.759		<u>207.7</u>	2:20.731		9	44.406		45.469	100.6	51.653		193.5	2:21.528	
5	45.736		45.561	<u>106.0</u>	51.410		200.7	2:22.707		10									

58 Antonio Gutiérrez										Porsche 2.5 ST									
lap	Sect-1	Speed	Sect-2	Speed	Sect-3	Speed	TopSpeed	laptime	pit	lap	Sect-1	Speed	Sect-2	Speed	Sect-3	Speed	Topspeed	laptime	pit
1			<u>44.106</u>	<u>94.7</u>	<u>49.751</u>		165.4	2:23.275		3	<u>43.109</u>		44.513	90.9	50.590		206.1	<u>2:18.212</u>	
2	44.321		45.066	87.9	50.174		<u>211.4</u>	2:19.561		4									

75 Carlos Brizado										Porsche 911 3.0RS									
lap	Sect-1	Speed	Sect-2	Speed	Sect-3	Speed	TopSpeed	laptime	pit	lap	Sect-1	Speed	Sect-2	Speed	Sect-3	Speed	Topspeed	laptime	pit
1	58.279		44.320	<u>101.8</u>	50.148			2:32.747		3	43.905		<u>43.233</u>	100.2	50.128		205.7	2:17.266	
2	43.140		43.895	96.0	50.693		<u>214.3</u>	2:17.728		4	<u>43.139</u>		43.451	92.2	<u>50.018</u>		211.4	<u>2:16.608</u>	

83 Duarte - Jesus										Porsche 911 3.0 RS									
lap	Sect-1	Speed	Sect-2	Speed	Sect-3	Speed	TopSpeed	laptime	pit	lap	Sect-1	Speed	Sect-2	Speed	Sect-3	Speed	Topspeed	laptime	pit
1			43.631	88.8	50.592		167.4	2:21.957		12	43.893		44.507	91.4	50.741		204.5	2:19.141	
2	44.276		43.567	<u>103.2</u>	50.639		200.0	2:18.482		13	44.371		44.911	89.4	Pit In		198.9	2:27.999	
3	43.001		43.763	87.7	50.604		198.9	2:17.368		14	Pit Out		44.216	94.4	50.596			2:44.117	
4	43.540		<u>43.064</u>	94.6	50.005		202.2	2:16.609		15	45.513		44.581	93.3	Pit In		167.2	2:27.908	
5	43.499		44.463	93.4	49.940		203.0	2:17.902		16	Pit Out		44.738	87.0	50.661			3:19.465	
6	43.277		43.066	99.0	50.392		208.1	2:16.735		17	43.131		43.755	91.9	50.030		205.3	2:16.916	
7	<u>42.184</u>		54.640	88.3	50.097		209.7	2:26.921		18	43.998		44.184	91.0	50.510		206.5	2:18.692	
8	42.548		43.103	102.9	50.692		207.3	2:16.343		19	43.173		43.629	92.6	50.026		206.9	2:16.828	
9	43.129		52.991	83.7	51.530		206.1	2:27.650		20	42.563		43.195	93.2	50.122		208.9	<u>2:15.880</u>	
10	44.090		43.907	78.8	Pit In		198.5	2:25.273		21	42.705		43.968	92.0	<u>49.533</u>		<u>210.5</u>	2:16.206	
11	Pit Out		45.930	88.2	51.827			3:58.443		22									





Super Racing Weekend - Portimão

Autódromo Internacional do Algarve

HISTORIC ENDURANCE

17 - 19 July 2020

Laps and Sector Times - Race 2

Autodromo Internacional Algarve - 4652 mtr.

155 Jesus Fuster									Porsche 911 3.0 RS										
lap	Sect-1	Speed	Sect-2	Speed	Sect-3	Speed	TopSpeed	laptime	pit	lap	Sect-1	Speed	Sect-2	Speed	Sect-3	Speed	Topspeed	laptime	pit
1			<u>42.473</u>	100.8	48.380		167.7	2:17.694		12	41.662		42.590	93.3	Pit In		211.8	2:20.572	
2	41.562		42.946	95.7	48.031		211.8	2:12.539		13	Pit Out		45.987	92.5	47.777		48.355	3:50.119	
3	42.186		42.972	93.8	47.875		214.7	2:13.033		14	41.632		42.721	98.9			211.8	2:12.708	
4	<u>41.026</u>		43.024	89.9	48.110		214.7	2:12.160		15	42.212		45.446	100.2	48.591		208.5	2:16.249	
5	41.839		43.777	95.1	47.895		212.2	2:13.511		16	41.677		43.031	<u>102.4</u>	48.528		208.5	2:13.236	
6	41.896		42.498	95.7	<u>47.509</u>		212.2	<u>2:11.903</u>		17	42.107		43.528	94.8	48.758		205.3	2:14.393	
7	42.620		42.590	90.8	47.666		<u>218.6</u>	2:12.876		18	41.981		42.816	98.0	48.413		206.5	2:13.210	
8	41.330		43.127	90.5	47.925		216.9	2:12.382		19	42.112		43.811	92.5	48.517		206.5	2:14.440	
9	41.952		43.653	86.8	48.929		212.6	2:14.534		20	42.291		44.843	93.1	49.189		208.5	2:16.323	
10	41.665		43.715	87.9	48.060		213.0	2:13.440		21	42.077		43.649	92.0	48.538		206.1	2:14.264	
11	41.480		42.772	90.5	49.629		210.9	2:13.881		22	42.151		45.109	98.1	48.499		206.1	2:15.759	

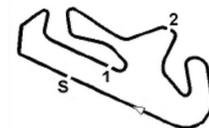
216 Jorge Guimarães									Volvo 121										
lap	Sect-1	Speed	Sect-2	Speed	Sect-3	Speed	TopSpeed	laptime	pit	lap	Sect-1	Speed	Sect-2	Speed	Sect-3	Speed	Topspeed	laptime	pit
1	52.333		49.135	87.0	55.117		161.2	2:39.902		11	48.152		49.132	80.4	55.543		183.7	2:32.827	
2	<u>47.695</u>		49.345	82.9	55.215		<u>190.8</u>	2:32.255		12	49.699		50.582	85.8	57.576		184.0	2:37.857	
3	49.989		49.408	77.4	55.609		187.2	2:35.006		13	49.516		49.992	85.3	55.966		172.0	2:35.474	
4	48.529		48.420	89.6	55.763		176.8	2:32.712		14	48.937		49.961	85.9	56.781		172.5	2:35.679	
5	48.787		49.768	80.5	56.112		174.8	2:34.667		15	48.219		48.435	87.8	55.330		180.9	2:31.984	
6	48.859		50.506	88.0	56.282		178.2	2:35.647		16	49.321		50.251	87.4	56.387		186.9	2:35.959	
7	49.220		48.843	83.9	56.461		174.2	2:34.524		17	48.518		49.500	82.9	56.682		183.4	2:34.700	
8	48.976		48.421	80.5	55.622		176.8	2:33.019		18	48.578		<u>48.301</u>	87.6	<u>54.845</u>		167.4	<u>2:31.724</u>	
9	48.600		48.814	85.2	Pit In		185.6	2:40.765		19	48.558		51.778	<u>89.9</u>	57.804		185.9	2:38.140	
10	Pit Out		48.970	88.3	55.502			4:11.221		20	48.903		49.375	84.1	55.624		173.4	2:33.902	

220 Paulo Rompante									Alfa Romeo TI Super										
lap	Sect-1	Speed	Sect-2	Speed	Sect-3	Speed	TopSpeed	laptime	pit	lap	Sect-1	Speed	Sect-2	Speed	Sect-3	Speed	Topspeed	laptime	pit
1	51.101		46.377	84.2	52.332		160.0	2:30.781		12	Pit Out		46.267	86.7	51.848			3:55.226	
2	46.049		46.574	86.9	51.996		181.8	2:24.619		13	45.253		46.228	87.8	51.646		188.5	2:23.127	
3	46.464		46.695	89.0	52.244		179.4	2:25.403		14	45.632		46.520	83.5	51.663		184.3	2:23.815	
4	46.046		47.248	86.9	52.123		183.4	2:25.417		15	45.296		46.332	88.3	51.847		189.5	2:23.475	
5	46.809		47.003	90.2	51.616		184.6	2:25.428		16	45.686		46.340	85.5	51.626		180.6	2:23.652	
6	46.390		46.513	88.2	52.036		189.5	2:24.939		17	<u>45.176</u>		46.992	85.9	<u>51.392</u>		<u>192.9</u>	2:23.560	
7	45.836		46.456	84.8	51.907		187.8	2:24.199		18	45.338		46.688	85.6	51.615		187.2	2:23.641	
8	45.826		46.595	85.3	51.460		184.3	2:23.881		19	45.410		46.222	<u>90.3</u>	51.479		182.7	<u>2:23.111</u>	
9	45.872		<u>46.168</u>	88.1	51.425		184.0	2:23.465		20	45.556		46.923	86.5	51.958		188.5	2:24.437	
10	45.387		46.330	86.4	51.427		184.9	2:23.144		21	45.327		47.865	85.0	51.649		192.5	2:24.841	
11	45.449		46.254	88.3	Pit In		187.8	2:32.432		22									

307 dal Maso - Carvalhosa - Nunes									Jaguar MK2										
lap	Sect-1	Speed	Sect-2	Speed	Sect-3	Speed	TopSpeed	laptime	pit	lap	Sect-1	Speed	Sect-2	Speed	Sect-3	Speed	Topspeed	laptime	pit
1	56.198		50.951	89.4	57.068		146.1	2:45.789		11	52.773		53.648	88.5	57.300		132.0	2:43.721	
2	49.208		50.519	84.8	57.238		168.0	2:36.965		12	51.115		51.014	89.0	56.929		156.5	2:39.058	
3	49.812		50.488	84.4	59.784		166.9	2:40.084		13	51.231		50.335	89.6	56.654		154.7	2:38.220	
4	50.232		50.919	83.6	58.250		159.1	2:39.401		14	49.063		49.739	90.5	56.909		168.0	<u>2:35.711</u>	
5	50.769		50.388	87.1	56.696		174.2	2:37.853		15	<u>48.901</u>		49.955	86.5	58.275		170.1	2:37.131	
6	49.040		50.463	<u>93.8</u>	<u>56.488</u>		<u>176.2</u>	2:35.991		16	51.151		54.257	83.2	59.111		155.8	2:44.519	
7	50.095		51.345	86.5	59.147		170.1	2:40.587		17	52.910		52.376	81.0	58.989		140.3	2:44.275	
8	50.581		51.079	86.7	56.746		163.4	2:38.406		18	53.133		53.088	83.8	1:01.962		145.0	2:48.183	
9	49.117		<u>49.555</u>	85.6	Pit In		169.0	2:46.191		19	55.010		53.670	86.5	1:00.886		134.7	2:49.566	
10	Pit Out		54.612	82.1	1:00.795			4:22.950		20									

327 Nunes - dal Maso - Carvalhosa									Porsche 911 SWB										
lap	Sect-1	Speed	Sect-2	Speed	Sect-3	Speed	TopSpeed	laptime	pit	lap	Sect-1	Speed	Sect-2	Speed	Sect-3	Speed	Topspeed	laptime	pit
1	51.194		46.881	92.0	53.118		157.7	2:32.553		12	47.686		48.494	90.2	52.970		187.5	2:29.150	
2	47.160		46.726	<u>96.8</u>	53.252		193.2	2:27.138		13	<u>45.520</u>		46.719	91.5	53.057		192.2	2:25.296	
3	45.611		46.675	92.4	53.283		194.9	2:25.569		14	46.161		48.441	79.6	55.213		191.2	2:29.815	
4	45.718		47.039	92.9	52.767		192.2	2:25.524		15	46.284		47.182	87.9	54.102		191.8	2:27.568	
5	45.984		46.946	88.4	52.698		<u>195.3</u>	2:25.628		16	46.029		48.029	89.8	53.528		191.8	2:27.586	





Super Racing Weekend - Portimão

Autódromo Internacional do Algarve

HISTORIC ENDURANCE

17 - 19 July 2020

Laps and Sector Times - Race 2

Autodromo Internacional Algarve - 4652 mtr.

6	46.099	47.184	90.2	52.918	194.6	2:26.201	17	46.155	47.013	88.7	53.185	192.5	2:26.353
7	45.858	46.813	88.7	52.614	194.6	2:25.285	18	45.949	46.921	86.1	53.162	193.5	2:26.032
8	45.971	46.612	89.0	<u>52.270</u>	<u>195.3</u>	<u>2:24.853</u>	19	45.749	47.028	86.8	52.594	193.9	2:25.371
9	46.757	<u>46.587</u>	90.8	Pit In	193.2	2:32.203	20	46.019	47.422	90.7	52.990	<u>195.3</u>	2:26.431
10	Pit Out	47.476	86.8	53.207		4:00.314	21	46.203	47.278	86.3	53.106	193.5	2:26.587
11	46.164	46.703	88.5	53.257	191.2	2:26.124	22						

357 Carvalhosa - dal Maso - Nunes										Porsche 911 2.8 RSR									
lap	Sect-1	Speed	Sect-2	Speed	Sect-3	Speed	TopSpeed	laptime	pit	lap	Sect-1	Speed	Sect-2	Speed	Sect-3	Speed	TopSpeed	laptime	pit
1			43.541	95.2	50.391		161.4	2:22.364		12	Pit Out		44.193	98.0	50.711				3:45.829
2	44.740		43.265	100.8	50.621		210.5	2:18.626		13	43.887		44.327	97.8	50.321		196.4	2:18.535	
3	44.032		<u>43.114</u>	93.3	50.428		195.3	2:17.574		14	44.134		44.046	96.2	50.097		195.7	2:18.277	
4	44.208		43.184	103.3	<u>49.383</u>		199.6	2:16.775		15	44.167		44.306	91.9	50.675		197.1	2:19.148	
5	43.677		44.023	94.7	49.886		211.4	2:17.586		16	43.754		43.845	93.8	49.888		196.7	2:17.487	
6	44.537		43.172	<u>105.5</u>	49.941		210.9	2:17.650		17	43.572		43.389	101.2	49.817		198.2	2:16.778	
7	43.645		44.262	97.6	50.039		208.1	2:17.946		18	43.028		43.172	99.1	49.855		200.4	2:16.055	
8	43.459		43.286	101.1	50.053		202.6	2:16.798		19	43.330		45.188	95.1	49.818		210.5	2:18.336	
9	43.201		43.194	97.0	50.399		203.8	2:16.794		20	43.023		43.378	91.1	50.255		210.1	2:16.656	
10	43.765		44.433	98.7	50.542		201.5	2:18.740		21	<u>42.435</u>		43.225	96.0	50.305		<u>213.0</u>	<u>2:15.965</u>	
11	43.606		44.502	98.3	Pit In		193.2	2:27.699		22	42.594		43.814	96.6	49.670		211.8	2:16.078	