

ALGARVE CLASSIC FESTIVAL 2019

Autódromo Internacional do Algarve

GT & SPORTS CAR CUP GT Pre-1966

31 October - 3 November 2019

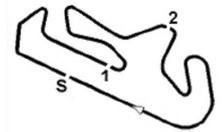
Laps and Sector Times - Race

Autodromo Internacional Algarve - 4652 mtr.

3 Soper-Cuff								Lotus Elan 26R									
lap	Sect-1	Speed	Sect-2	Speed	Sect-3	Speed	lap time	Top Speed	lap	Sect-1	Speed	Sect-2	Speed	Sect-3	Speed	lap time	Top Speed
1		110.1	53.377	83.5	59.757		2:40.750	174.5	26	42.244	128.3	43.382	103.6	50.068		2:15.694	216.9
2	48.456	110.5	52.120	86.3	58.190		2:38.766	198.9	27	41.785	130.9	43.442	96.5	49.812		2:15.039	213.9
3	47.861	113.3	51.908	81.1	58.292		2:38.061	205.7	28	42.300	127.7	43.868	97.1	50.868		2:17.036	209.3
4	48.125	111.2	51.992	81.9	57.844		2:37.961	204.5	29	42.393	132.4	43.117	94.3	Pit In		2:24.159	199.6
5	47.607	111.6	51.765	90.5	58.084		2:37.456	201.9	30	Pit Out	120.4	43.562	97.2	48.467		3:04.514	
6	47.464	110.5	51.392	90.0	58.304		2:37.160	206.5	31	41.535	134.2	42.509	100.2	47.979		2:12.023	219.5
7	47.736	112.4	51.371	80.4	57.002		2:36.109	188.8	32	40.358	147.1	42.194	105.7	48.397		2:10.949	219.1
8	46.458	115.8	50.504	82.2	56.934		2:33.896	209.3	33	<u>40.043</u>	<u>157.4</u>	44.156	93.7	47.982		2:12.181	216.0
9	46.338	114.8	50.539	85.7	56.760		2:33.637	207.3	34	40.524	139.0	42.640	99.7	50.629		2:13.793	220.0
10	46.205	114.6	50.490	83.9	56.547		2:33.242	200.4	35	40.509	135.8	42.411	97.7	48.614		2:11.534	219.5
11	46.476	116.4	50.040	87.6	56.146		2:32.662	205.7	36	40.417	120.5	42.903	102.6	48.074		2:11.394	220.4
12	46.511	115.9	49.275	88.7	55.230		2:31.016	200.0	37	40.247	136.0	41.994	104.2	47.831		<u>2:10.072</u>	218.6
13	46.733	121.5	49.248	84.0	54.252		2:30.233	187.5	38	40.129	143.6	41.974	98.7	48.031		2:10.134	220.0
14	45.825	124.4	48.070	86.4	54.091		2:27.986	193.9	39	40.416	135.8	42.244	94.2	<u>47.803</u>		2:10.463	219.1
15	45.123	123.4	47.509	89.2	52.954		2:25.586	200.0	40	40.619	140.6	<u>41.938</u>	92.9	48.317		2:10.874	<u>221.8</u>
16	44.387	124.4	47.493	89.7	52.680		2:24.560	215.6	41	41.873	133.7	46.610	88.9	56.843		2:25.326	219.5
17	44.694	117.0	46.537	88.9	51.837		2:23.068	211.4	42	49.867	116.8	53.852	87.4	59.003		2:42.722	179.7
18	44.418	126.6	45.914	98.0	Pit In		<u>2:31.412</u>	206.1	43	47.386	105.9	49.642	94.3	53.129		2:30.157	192.5
19	Pit Out	114.3	47.229	89.9	53.747		<u>3:25.288</u>		44	55.317	123.1	45.535	86.2	49.695		2:30.547	215.6
20	45.207	110.1	49.356	89.7	53.416		2:27.979	201.9	45	44.761	113.9	47.572	85.4	50.056		2:22.389	205.3
21	44.616	115.9	45.816	92.7	51.646		2:22.078	191.8	46	43.942	119.5	45.939	89.0	50.562		2:20.443	198.2
22	43.433	118.2	45.115	96.9	50.643		2:19.191	197.8	47	44.421	115.1	47.610	89.3	54.559		2:26.590	197.1
23	42.852	126.6	44.211	98.9	50.680		2:17.743	216.4	48	45.012	119.1	50.137	86.6	57.862		2:33.011	196.0
24	42.556	130.0	43.558	100.9	50.365		2:16.479	213.0	49	49.863	111.6	55.232	78.4	1:02.135		2:47.230	181.5
25	43.830	129.5	45.205	90.8	49.845		2:18.880	203.0	50	52.533	101.5	55.989	72.1	1:02.628		2:51.150	173.9

14 Monteverde-Pearson								Jaguar E-Type									
lap	Sect-1	Speed	Sect-2	Speed	Sect-3	Speed	lap time	Top Speed	lap	Sect-1	Speed	Sect-2	Speed	Sect-3	Speed	lap time	Top Speed
1		119.3	51.891	78.1	59.017		2:38.553	169.0	4	46.594	124.7	50.798	84.8	57.416		2:34.808	190.1
2	48.211	108.8	51.966	82.1	57.483		2:37.660	182.7	5	46.370	117.5	<u>50.273</u>	81.1	<u>56.828</u>		<u>2:33.471</u>	196.0
3	<u>46.305</u>	<u>126.9</u>	50.460	<u>92.5</u>	57.086		2:33.851	<u>199.6</u>	6	46.327	115.6	50.342	72.9	Pit In		<u>2:42.435</u>	196.7

16 Haddon-Wolfe								Lotus Elan									
lap	Sect-1	Speed	Sect-2	Speed	Sect-3	Speed	lap time	Top Speed	lap	Sect-1	Speed	Sect-2	Speed	Sect-3	Speed	lap time	Top Speed
1		120.4	51.634	88.5	1:07.160		2:46.899	162.7	26	40.898	133.8	43.440	89.6	48.950		2:13.288	210.9
2	48.205	112.3	51.738	78.3	57.903		2:37.846	191.8	27	40.589	143.0	43.087	93.7	49.351		2:13.027	212.6
3	48.082	116.8	51.695	85.4	58.164		2:37.941	188.8	28	40.666	140.6	42.853	97.2	49.037		2:12.556	212.6
4	47.725	115.3	51.207	82.0	57.320		2:36.252	197.1	29	40.982	146.3	42.697	93.1	49.625		2:13.304	<u>214.7</u>
5	47.060	119.5	50.858	84.6	57.138		2:35.056	203.0	30	40.961	138.1	42.445	97.1	48.937		2:12.343	213.9
6	47.112	110.1	51.173	84.0	57.678		2:35.963	201.5	31	41.088	139.5	42.764	95.8	49.713		2:13.565	214.3
7	47.152	116.0	50.934	83.2	57.002		2:35.088	194.6	32	40.744	133.7	42.910	91.2	48.733		2:12.387	213.4
8	46.621	119.5	50.530	82.1	56.686		2:33.837	203.0	33	40.819	135.2	42.795	95.7	49.377		2:12.991	214.3
9	46.406	119.7	50.560	86.6	57.339		2:34.305	200.4	34	40.221	125.4	44.565	97.9	<u>48.416</u>		2:13.202	214.3
10	46.109	119.3	50.344	86.9	56.505		2:32.958	196.4	35	<u>39.973</u>	143.0	<u>42.029</u>	<u>107.6</u>	49.480		2:11.482	214.3
11	46.810	118.2	50.022	87.9	56.452		2:33.284	194.2	36	40.332	140.8	42.764	105.1	Pit In		2:19.081	211.8
12	45.813	121.1	49.414	89.3	56.090		2:31.317	198.2	37	Pit Out	144.2	42.498	98.1	49.312		<u>2:59.774</u>	
13	45.437	123.9	49.497	88.4	55.004		2:29.938	196.0	38	40.610	148.8	42.320	101.5	49.097		2:12.027	212.6
14	44.904	124.0	48.070	88.2	55.116		2:28.090	208.1	39	40.669	141.4	42.080	101.5	49.377		2:12.126	213.0
15	44.593	128.9	49.072	91.4	53.493		2:27.158	205.7	40	40.590	141.0	42.310	96.9	48.528		<u>2:11.428</u>	213.0
16	43.881	131.7	48.087	92.2	Pit In		<u>2:32.806</u>	202.2	41	40.398	<u>149.6</u>	43.148	97.7	51.722		2:15.268	212.6
17	Pit Out	120.1	49.371	86.0	52.414		<u>3:19.086</u>		42	48.047	123.3	52.432	84.8	59.313		2:39.792	203.0
18	44.425	126.9	46.813	93.3	52.286		2:23.524	202.2	43	47.410	116.0	49.081	92.2	54.007		2:30.498	190.5
19	44.327	131.7	46.569	85.0	51.707		2:22.603	210.1	44	45.717	127.1	46.238	93.1	51.311		2:23.266	191.2
20	45.318	114.3	46.754	89.0	50.536		2:22.608	190.8	45	43.190	118.7	46.872	89.6	50.577		2:20.639	210.9
21	42.784	133.8	44.670	99.6	50.170		2:17.624	211.8	46	43.378	126.6	45.672	101.6	51.165		2:20.215	208.1
22	43.180	122.3	45.494	92.8	49.325		2:17.999	200.0	47	44.528	121.2	45.465	103.6	52.419		2:22.412	201.5
23	41.528	128.3	43.670	98.1	49.252		2:14.450	211.4	48	44.008	123.6	46.059	96.2	56.834		2:26.901	204.2
24	41.283	135.8	43.666	99.5	51.648		2:16.597	212.2	49	48.919	120.8	52.234	92.0	1:01.350		2:42.503	184.3



ALGARVE CLASSIC FESTIVAL 2019

Autódromo Internacional do Algarve

GT & SPORTS CAR CUP GT Pre-1966

31 October - 3 November 2019

Laps and Sector Times - Race

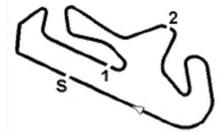
Autodromo Internacional Algarve - 4652 mtr.

25	41.507	131.1	43.647	92.3	48.860	2:14.014	211.4	50	50.348	110.2	54.769	89.5	1:02.011	2:47.128	180.0
----	--------	-------	--------	------	--------	----------	-------	----	--------	-------	--------	------	----------	----------	-------

21 le Blanc-Kyvalova								Austin Healey 3000									
lap	Sect-1	Speed	Sect-2	Speed	Sect-3	Speed	lap time	Top Speed	lap	Sect-1	Speed	Sect-2	Speed	Sect-3	Speed	lap time	Top Speed
1	53.531	98.2	56.895	78.8	1:01.135		2:51.561	159.1	24	47.183	106.3	50.712	78.4	55.859		2:33.754	174.8
2	51.985	110.2	54.899	83.6	1:00.932		2:47.816	163.6	25	46.490	109.1	50.204	84.2	55.330		2:32.024	187.5
3	49.906	105.4	55.671	75.6	59.363		2:44.940	165.4	26	46.344	111.2	50.090	88.2	56.865		2:33.299	176.2
4	49.700	109.3	53.930	80.7	59.448		2:43.078	168.0	27	47.010	109.2	48.927	85.6	53.544		2:29.481	174.5
5	49.859	110.3	54.029	75.4	58.891		2:42.779	172.5	28	45.449	113.1	49.466	87.0	53.507		2:28.422	172.2
6	49.220	107.4	53.004	79.8	58.753		2:40.977	173.1	29	45.020	110.9	48.182	84.2	53.270		2:26.472	182.7
7	48.435	114.4	53.300	78.2	57.383		2:39.118	189.8	30	46.702	116.3	48.032	84.4	53.968		2:28.702	187.8
8	49.516	108.7	52.397	73.9	59.112		2:41.025	187.2	31	45.454	119.5	47.979	77.4	52.925		2:26.358	170.3
9	48.472	111.5	52.932	76.1	57.493		2:38.897	181.8	32	45.359	113.2	48.536	79.1	53.795		2:27.690	173.6
10	49.342	109.5	53.174	79.2	57.830		2:40.346	185.9	33	45.114	119.1	47.815	88.7	54.681		2:27.610	173.9
11	48.394	113.6	52.810	82.8	56.679		2:37.883	186.5	34	46.867	114.8	49.003	89.2	53.505		2:29.375	165.6
12	47.908	124.9	52.100	80.5	56.933		2:36.941	185.6	35	44.942	120.4	48.304	89.8	53.245		2:26.491	177.6
13	47.506	107.1	51.734	77.0	56.884		2:36.124	190.1	36	45.542	111.1	48.185	88.3	52.542		2:26.269	179.4
14	47.586	110.4	51.544	81.6	57.783		2:36.913	184.0	37	46.038	113.4	47.610	92.7	Pit In		2:35.011	178.5
15	47.280	116.4	51.002	77.9	56.029		2:34.311	186.9	38	Pit Out	97.8	59.721	70.7	1:03.100		3:50.126	
16	46.351	109.0	51.790	82.3	55.665		2:33.806	190.5	39	50.398	111.8	54.070	77.6	1:00.103		2:44.571	173.1
17	46.644	110.4	52.050	89.8	54.660		2:33.354	180.0	40	47.751	111.5	50.458	84.1	55.308		2:33.517	170.9
18	46.718	107.0	51.623	84.0	Pit In		2:39.852	191.5	41	45.150	116.6	51.012	82.1	54.384		2:30.546	186.9
19	Pit Out	98.7	57.462	76.9	1:00.545		3:54.803		42	45.573	118.4	50.120	77.7	54.973		2:30.666	190.5
20	49.142	104.0	53.620	76.5	57.225		2:39.987	162.2	43	47.632	107.8	49.732	75.8	55.521		2:32.885	185.9
21	49.545	97.1	52.977	84.0	56.272		2:38.794	170.6	44	46.611	113.7	50.375	80.0	58.232		2:35.218	187.5
22	48.697	101.2	52.553	82.8	56.536		2:37.786	170.1	45	50.005	104.3	55.854	76.9	1:02.605		2:48.464	175.3
23	46.983	114.4	52.393	77.1	55.597		2:34.973	178.5	46	51.692	106.1	55.505	83.0	1:02.667		2:49.864	161.2

26 Robert Barrie								Lotus Elan									
lap	Sect-1	Speed	Sect-2	Speed	Sect-3	Speed	lap time	Top Speed	lap	Sect-1	Speed	Sect-2	Speed	Sect-3	Speed	lap time	Top Speed
1	55.259	96.1	56.444	79.2	1:04.223		2:55.926	132.4	24	45.091	123.7	46.991	84.6	52.743		2:24.825	198.5
2	53.301	88.5	56.885	73.5	1:01.830		2:52.016	150.2	25	45.005	116.8	47.227	87.2	52.444		2:24.676	198.2
3	52.580	93.9	56.319	76.9	1:02.779		2:51.678	161.4	26	46.581	124.1	47.235	87.2	52.721		2:26.537	189.5
4	51.898	107.4	56.578	78.8	1:01.854		2:50.330	160.5	27	44.546	121.3	47.532	86.5	52.004		2:24.082	179.1
5	51.135	102.9	55.783	79.7	1:01.264		2:48.182	168.8	28	44.775	113.0	47.281	86.8	52.402		2:24.458	194.2
6	51.743	98.8	54.793	70.4	1:00.335		2:46.871	167.2	29	44.351	122.9	47.520	86.5	53.198		2:25.069	198.5
7	50.427	97.9	55.042	74.1	58.997		2:44.466	164.1	30	44.235	123.9	47.024	89.2	Pit In		4:22.255	191.2
8	50.009	106.9	55.624	75.0	1:01.330		2:46.963	166.9	31	Pit Out	120.1	46.457	90.2	53.208		2:52.222	
9	50.346	105.0	54.508	76.5	59.440		2:44.294	170.3	32	44.074	117.8	47.085	85.0	52.532		2:23.691	189.5
10	50.821	103.6	54.895	77.7	59.176		2:44.892	167.7	33	45.310	112.7	47.748	87.4	52.575		2:25.633	193.5
11	49.810	109.4	52.966	81.7	57.875		2:40.651	176.5	34	44.658	125.3	46.115	93.7	51.601		2:22.374	196.7
12	50.248	102.2	53.733	79.2	57.488		2:41.469	187.3	35	43.819	115.0	46.395	89.0	51.652		2:21.866	201.9
13	48.804	108.4	52.096	77.6	57.915		2:38.815	180.9	36	43.240	125.3	45.989	88.7	51.559		2:20.788	199.3
14	47.635	109.5	52.441	81.9	56.237		2:36.313	189.1	37	44.843	115.5	51.080	84.2	1:01.083		2:37.006	200.7
15	48.194	103.0	52.207	81.0	Pit In		4:29.439	190.1	38	52.387	102.9	57.567	78.9	1:02.092		2:52.046	157.7
16	Pit Out	111.9	51.585	81.9	55.461		3:03.023		39	51.721	108.7	53.304	84.5	56.927		2:41.952	156.1
17	47.126	103.3	51.400	79.8	55.376		2:33.902	189.5	40	48.856	100.6	50.447	82.4	56.166		2:35.469	169.0
18	47.889	109.8	50.038	83.3	54.744		2:32.671	185.6	41	48.731	101.3	52.523	82.0	55.537		2:36.791	178.5
19	46.873	111.6	49.757	82.6	53.644		2:30.274	184.6	42	49.795	106.1	52.534	83.2	56.196		2:38.525	169.8
20	47.399	111.9	49.333	84.8	53.485		2:30.217	187.2	43	49.628	110.9	52.813	82.0	57.338		2:39.779	158.8
21	46.022	109.4	47.975	86.9	52.919		2:26.916	193.5	44	52.037	102.9	57.241	78.7	1:05.141		2:54.419	157.7
22	45.616	114.4	48.267	86.3	53.833		2:27.716	200.0	45	55.421	98.2	59.729	77.3	1:06.587		3:01.737	147.1
23	46.322	120.4	48.031	88.5	52.621		2:26.974	191.5	46								

27 Barbot-Matos								Lotus Elan									
lap	Sect-1	Speed	Sect-2	Speed	Sect-3	Speed	lap time	Top Speed	lap	Sect-1	Speed	Sect-2	Speed	Sect-3	Speed	lap time	Top Speed
1		111.2	54.699	84.6	1:02.370		2:49.476	150.6	25	42.968	128.7	44.353	92.1	49.967		2:17.288	210.9
2	50.147	110.9	53.995	78.3	1:00.921		2:45.063	173.9	26	42.224	129.2	43.945	97.4	50.040		2:16.209	210.5
3	51.269	119.1	54.608	89.0	1:01.589		2:47.466	172.5	27	41.758	130.1	43.886	96.8	50.604		2:16.248	208.5
4	50.633	120.0	54.475	81.8	1:00.784		2:45.892	161.7	28	42.086	129.3	43.630	96.9	50.342		2:16.058	210.1



ALGARVE CLASSIC FESTIVAL 2019

Autódromo Internacional do Algarve

GT & SPORTS CAR CUP GT Pre-1966

31 October - 3 November 2019

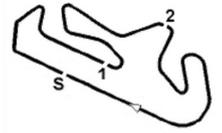
Laps and Sector Times - Race

Autodromo Internacional Algarve - 4652 mtr.

5	50.261	119.9	52.990	83.5	59.844	2: 43.095	173.9	29	41.804	128.1	43.987	95.5	50.459	2: 16.250	211.8
6	48.574	121.8	53.495	75.4	59.645	2: 41.714	184.9	30	42.087	135.3	43.430	93.7	49.465	2: 14.982	210.5
7	48.213	121.2	52.564	79.9	58.306	2: 39.083	183.7	31	43.660	132.0	44.733	94.0	50.593	2: 18.986	206.1
8	48.152	116.0	52.075	82.5	58.836	2: 39.063	199.6	32	41.263	<u>140.1</u>	44.948	90.7	48.764	2: 14.975	215.1
9	48.393	115.6	52.952	80.2	58.298	2: 39.643	188.2	33	41.031	136.9	43.187	87.9	48.603	2: 12.821	215.6
10	49.313	122.0	52.967	83.9	58.408	2: 40.688	197.1	34	43.430	133.7	43.644	89.6	48.628	2: 15.702	201.5
11	47.110	120.7	52.524	81.8	58.576	2: 38.210	195.3	35	<u>40.979</u>	130.4	43.141	87.7	<u>48.172</u>	<u>2: 12.292</u>	<u>217.3</u>
12	47.716	125.9	51.236	83.7	56.697	2: 35.649	188.5	36	41.016	129.2	43.756	90.3	48.804	2: 13.576	216.0
13	46.763	115.5	52.416	78.6	56.832	2: 36.011	191.5	37	40.996	132.2	<u>43.055</u>	95.9	Pit In	2: 20.874	213.4
14	47.159	119.3	50.489	89.2	57.042	2: 34.690	197.1	38	Pit Out	130.0	45.635	83.5	51.339	3: 22.771	
15	46.325	126.9	51.600	88.5	56.288	2: 34.213	201.1	39	42.457	131.2	45.781	91.1	50.934	2: 19.172	205.3
16	46.747	120.1	50.125	87.2	56.303	2: 33.175	192.9	40	47.029	114.3	54.575	77.4	1:01.256	2: 42.860	194.6
17	45.073	130.9	49.657	87.3	Pit In	2: 40.720	197.8	41	50.068	114.6	53.133	83.0	59.317	2: 42.518	182.1
18	Pit Out	107.7	50.555	80.9	55.704	3: 47.851		42	47.400	124.6	49.145	80.1	53.972	2: 30.517	184.3
19	46.774	109.0	48.074	86.0	51.522	2: 26.370	174.8	43	44.491	132.0	47.103	89.2	53.318	2: 24.912	200.4
20	43.393	119.6	45.551	93.0	50.011	2: 18.955	207.3	44	45.065	127.4	47.925	93.1	54.271	2: 27.261	201.5
21	43.623	120.4	46.120	80.8	51.521	2: 21.264	205.3	45	45.531	123.3	47.463	79.1	53.149	2: 26.143	198.5
22	43.156	124.1	45.307	89.0	49.822	2: 18.285	208.5	46	45.191	123.7	49.175	84.2	54.668	2: 29.034	205.3
23	42.699	126.2	45.329	96.8	49.948	2: 17.976	212.2	47	49.165	121.5	54.450	71.3	1:02.321	2: 45.936	179.4
24	42.498	130.0	44.517	<u>99.7</u>	50.480	2: 17.495	208.5	48	53.144	119.1	56.448	81.5	1:05.114	2: 54.706	152.5

38 West-Wilkinson								MG B									
lap	Sect-1	Speed	Sect-2	Speed	Sect-3	Speed	lap time	Top Speed	lap	Sect-1	Speed	Sect-2	Speed	Sect-3	Speed	lap time	Top Speed
1	59.060	92.0	59.726	71.1	1:05.376		3:04.162	144.4	23	1:03.941	107.7	50.355	73.1	54.594		2:48.890	181.8
2	54.462	97.8	58.831	69.1	1:02.838		2:56.131	165.6	24	48.068	109.3	52.527	76.2	Pit In		2:43.039	183.1
3	53.499	92.5	58.130	71.8	1:02.390		2:54.019	165.6	25	Pit Out	124.3	49.122	86.1	54.802		3:45.051	
4	52.906	97.9	56.804	71.9	1:02.249		2:51.959	164.1	26	46.152	128.0	48.953	78.7	54.511		2:29.616	183.1
5	52.009	100.5	57.406	76.0	1:01.202		2:50.617	178.2	27	45.732	<u>132.7</u>	48.593	84.2	54.582		<u>2:28.907</u>	180.9
6	54.365	102.5	58.871	72.6	1:01.729		2:54.965	173.6	28	46.880	128.6	48.899	84.2	55.296		2:31.075	180.0
7	51.361	115.9	55.973	78.4	1:02.392		2:49.726	175.9	29	45.726	131.1	48.891	81.9	55.096		2:29.713	183.4
8	52.132	104.3	56.981	78.7	1:01.859		2:50.972	169.5	30	46.170	125.3	49.212	85.4	55.062		2:30.444	183.1
9	51.646	107.7	57.069	81.4	1:01.502		2:50.217	168.2	31	46.152	118.9	48.889	87.3	54.289		2:29.330	181.8
10	53.800	113.1	54.707	78.8	1:00.817		2:49.324	173.4	32	47.041	124.4	49.432	87.8	53.782		2:30.255	173.6
11	51.376	89.4	56.422	79.1	59.711		2:47.509	181.8	33	46.440	123.9	49.124	88.9	54.912		2:30.476	170.1
12	52.038	110.8	55.393	82.8	1:00.099		2:47.530	180.9	34	54.783	125.4	<u>48.231</u>	84.8	54.120		2:27.134	183.4
13	52.478	111.2	53.800	80.9	59.114		2:45.392	173.4	35	<u>45.725</u>	122.3	48.676	86.4	54.532		2:38.933	183.1
14	51.515	108.7	53.345	80.8	58.598		2:43.458	178.5	36	47.037	113.8	53.335	85.0	1:03.957		2:44.329	<u>183.7</u>
15	48.824	115.6	53.124	84.0	1:00.012		2:41.960	181.8	37	54.127	105.9	1:00.030	78.3	1:06.062		3:00.219	171.2
16	49.409	118.0	54.017	81.1	Pit In		<u>2:52.191</u>	181.5	38	53.338	97.0	55.020	76.1	58.417		2:46.775	165.1
17	Pit Out	95.2	54.860	67.8	58.330		4:31.113		39	48.648	109.9	52.120	76.8	56.770		2:37.538	181.2
18	49.203	95.7	53.532	71.9	57.036		2:39.771	180.9	40	49.631	111.3	53.038	<u>89.0</u>	57.192		2:39.861	174.5
19	50.268	101.7	52.998	71.2	56.472		2:39.738	180.9	41	48.388	112.4	52.382	80.0	57.343		2:38.113	183.1
20	47.729	108.4	51.974	73.5	55.114		2:34.817	181.5	42	49.019	124.3	51.796	78.5	1:01.314		2:42.129	180.6
21	47.652	114.3	50.102	80.2	<u>53.540</u>		2:31.294	183.1	43	52.994	108.1	59.239	83.3	1:07.566		2:59.799	166.7
22	46.646	118.9	50.062	77.1	54.112		2:30.820	182.4	44	55.112	97.4	1:00.624	68.6	1:07.209		3:02.945	165.1

39 Wilkinson-Kinsella								MG B									
lap	Sect-1	Speed	Sect-2	Speed	Sect-3	Speed	lap time	Top Speed	lap	Sect-1	Speed	Sect-2	Speed	Sect-3	Speed	lap time	Top Speed
1	1:00.348	97.7	59.659	67.6	1:06.314		3:06.321	143.4	13	52.222	98.1	56.495	67.2	Pit In		2:57.295	173.4
2	53.568	102.1	58.335	70.5	1:03.424		2:55.327	166.2	14	Pit Out	113.8	51.819	83.5	56.595		3:53.197	
3	52.591	100.4	57.469	72.0	1:02.347		2:52.407	166.4	15	48.201	117.8	51.093	89.0	55.691		2:34.985	182.7
4	52.544	99.1	56.998	77.6	1:02.143		2:51.685	168.2	16	47.814	115.1	51.730	84.0	55.944		2:35.488	181.2
5	51.877	100.5	57.521	69.4	1:02.372		2:51.770	172.0	17	47.108	115.3	50.224	84.2	54.726		2:32.058	181.5
6	57.037	102.7	58.630	68.3	1:01.768		2:57.435	171.7	18	46.988	110.4	50.114	84.3	56.314		2:33.416	181.5
7	51.344	107.4	1:04.910	69.7	1:01.763		2:58.017	169.5	19	46.528	109.9	49.887	86.7	54.054		2:30.469	183.4
8	51.988	104.0	57.640	73.3	1:01.482		2:51.110	175.0	20	46.953	107.2	49.553	79.2	55.456		2:31.962	<u>185.6</u>
9	51.449	100.0	56.578	71.0	1:01.471		2:49.498	177.6	21	45.967	121.9	50.377	82.2	54.306		2:30.650	183.4
10	52.408	101.3	56.412	70.1	1:00.575		2:49.395	177.0	22	46.105	<u>128.6</u>	<u>47.248</u>	<u>90.3</u>	53.377		<u>2:26.730</u>	183.1
11	58.600	98.0	57.330	64.8	1:01.550		2:57.480	165.6	23	<u>45.514</u>	124.9	48.211	89.6	<u>53.096</u>		2:26.821	179.7
12	52.635	96.5	55.601	71.3	1:00.326		2:48.562	169.0	24	45.519	122.6	1:09.438	41.2	Pit In		4:05.566	180.9


ALGARVE CLASSIC FESTIVAL 2019

Autódromo Internacional do Algarve

GT & SPORTS CAR CUP GT Pre-1966

31 October - 3 November 2019

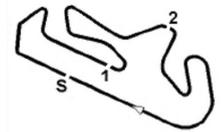
Laps and Sector Times - Race

Autodromo Internacional Algarve - 4652 mtr.

44 Watson-Cox									Lotus Elan								
lap	Sect-1	Speed	Sect-2	Speed	Sect-3	Speed	lap time	Top Speed	lap	Sect-1	Speed	Sect-2	Speed	Sect-3	Speed	lap time	Top Speed
1		97.5	58.715	77.0	1:05.266		2:58.520	135.5	25	42.091	123.7	43.542	83.4	49.463		2:15.096	205.7
2	53.802	90.2	58.232	74.5	1:03.139		2:55.173	156.7	26	42.331	121.6	43.908	92.5	50.939		2:17.178	202.2
3	52.407	98.2	57.608	83.3	1:04.841		2:54.856	162.7	27	42.444	130.0	43.335	88.9	49.976		2:15.755	199.6
4	53.116	105.1	58.228	62.7	1:01.333		2:52.677	152.5	28	41.065	145.4	42.719	87.3	48.791		2:12.575	206.5
5	52.272	97.7	56.980	81.3	1:02.319		2:51.571	173.4	29	41.667	144.2	42.724	90.6	48.947		2:13.338	213.4
6	54.323	96.8	58.606	70.1	1:01.585		2:54.514	155.6	30	42.922	139.4	43.890	93.8	49.420		2:16.232	204.9
7	52.768	111.1	58.460	73.8	1:01.273		2:52.501	161.7	31	41.777	<u>153.0</u>	43.839	89.8	49.432		2:15.048	<u>215.1</u>
8	53.363	106.6	58.402	77.9	1:02.207		2:53.972	158.4	32	41.131	147.3	43.259	83.4	48.861		2:13.251	211.8
9	51.780	103.4	55.021	80.4	1:03.003		2:49.804	170.3	33	43.553	148.6	43.355	92.3	<u>48.556</u>		2:15.464	208.5
10	53.736	99.9	56.902	71.1	1:01.323		2:51.961	159.1	34	40.754	140.6	42.791	92.5	48.694		2:12.239	210.5
11	53.296	97.7	58.231	76.1	59.814		2:51.341	148.8	35	<u>40.734</u>	141.0	42.681	88.7	48.705		<u>2:12.120</u>	214.3
12	51.498	102.5	54.617	79.4	59.991		2:46.106	161.9	36	40.858	141.7	<u>42.659</u>	<u>94.9</u>	48.756		2:12.273	211.8
13	49.784	104.3	52.779	76.9	58.279		2:40.842	176.2	37	43.816	140.4	43.393	90.2	49.660		2:16.869	202.6
14	49.726	101.9	55.261	74.3	58.354		2:43.341	174.8	38	42.870	139.9	42.817	89.3	Pit In		<u>2:24.810</u>	192.5
15	50.329	102.3	51.811	77.6	57.658		2:39.798	165.4	39	Pit Out	95.5	57.578	78.7	1:05.092		<u>4:05.700</u>	
16	50.712	111.1	51.514	92.9	58.048		2:40.274	161.2	40	54.992	95.5	58.880	68.1	1:04.228		2:58.100	147.9
17	49.445	111.3	52.187	88.7	Pit In		<u>2:45.432</u>	177.9	41	50.537	109.0	55.164	81.3	54.852		2:40.553	158.1
18	Pit Out	109.6	49.440	94.2	52.395		<u>3:43.964</u>		42	48.775	111.6	50.460	83.7	54.933		2:34.168	178.8
19	45.120	112.7	46.152	83.2	51.208		2:22.480	190.8	43	47.519	120.3	49.209	81.8	55.526		2:32.254	174.8
20	43.515	110.1	45.429	88.5	50.205		2:19.149	197.8	44	49.693	117.5	50.992	78.9	1:00.296		2:40.981	159.8
21	43.047	125.6	44.619	85.0	50.239		2:17.905	198.5	45	50.369	113.8	52.565	75.7	1:00.447		2:43.381	153.2
22	42.671	128.7	43.523	90.6	50.129		2:16.323	203.8	46	53.568	100.6	59.838	76.2	1:07.066		3:00.472	153.2
23	44.236	118.6	45.057	80.9	49.638		2:18.931	200.4	47	55.667	105.8	59.270	69.6	1:07.284		3:02.221	150.6
24	42.425	127.7	43.463	93.7	49.752		2:15.640	208.5	48								

47 Paul-Bourne									TVR Grantura Mk III								
lap	Sect-1	Speed	Sect-2	Speed	Sect-3	Speed	lap time	Top Speed	lap	Sect-1	Speed	Sect-2	Speed	Sect-3	Speed	lap time	Top Speed
1	57.063	97.3	58.157	74.5	1:03.740		2:58.960	151.5	24	44.814	130.9	46.617	<u>95.7</u>	52.267		2:23.698	197.8
2	52.808	95.5	58.324	71.0	1:03.814		2:54.946	168.0	25	43.849	129.5	47.550	91.4	51.975		2:23.374	196.0
3	53.899	99.4	57.297	76.0	1:03.145		2:54.341	174.8	26	44.435	<u>142.9</u>	47.316	90.2	52.617		2:24.368	194.9
4	52.270	98.3	57.711	67.0	1:02.992		2:52.973	173.6	27	44.178	129.2	45.963	93.6	51.972		2:22.113	193.2
5	51.946	104.4	56.792	71.3	1:02.718		2:51.456	183.4	28	<u>43.473</u>	125.0	46.808	92.9	51.736		2:22.017	<u>201.9</u>
6	51.655	99.0	56.949	68.2	1:03.257		2:51.861	182.1	29	43.915	129.5	46.728	94.8	51.496		2:22.139	189.5
7	50.662	110.8	55.298	71.1	1:01.615		2:47.575	180.6	30	44.057	129.8	46.004	91.1	51.569		2:21.630	192.9
8	50.320	111.5	55.984	69.3	1:02.387		2:48.691	178.5	31	44.006	137.6	46.268	<u>95.7</u>	51.861		2:22.135	195.3
9	50.465	97.5	56.629	70.5	1:02.839		2:49.933	179.7	32	43.782	129.8	46.187	86.8	51.755		2:21.724	193.2
10	51.006	108.3	56.136	70.4	1:01.979		2:49.121	174.2	33	43.798	129.8	46.185	89.9	52.215		2:22.198	194.6
11	49.929	115.5	55.121	75.9	1:00.799		2:45.849	181.2	34	44.435	135.7	45.747	92.9	51.888		2:22.070	191.5
12	50.235	106.6	55.405	68.5	1:00.239		2:45.879	183.4	35	43.535	134.0	<u>45.402</u>	94.2	<u>51.452</u>		<u>2:20.389</u>	196.0
13	50.071	105.8	54.021	75.5	1:00.675		2:44.767	179.1	36	43.663	123.1	46.040	94.2	Pit In		<u>2:28.997</u>	194.9
14	49.899	112.3	53.144	70.9	58.609		2:41.652	171.7	37	Pit Out	110.0	49.853	78.3	54.502		<u>3:25.480</u>	
15	48.653	102.8	52.797	74.8	59.123		2:40.573	186.2	38	50.231	108.1	1:00.162	66.3	1:08.200		2:58.593	170.6
16	48.566	111.7	52.479	75.2	58.303		2:39.348	181.2	39	53.597	100.1	59.702	71.2	1:05.069		2:58.368	162.2
17	48.670	111.7	53.171	73.8	58.160		2:40.001	179.1	40	51.772	99.9	54.982	74.3	58.902		2:45.656	161.9
18	48.485	109.3	51.668	77.6	Pit In		<u>2:46.309</u>	182.1	41	49.921	98.8	56.254	73.4	1:00.723		2:46.898	180.9
19	Pit Out	111.1	51.572	81.1	55.747		<u>3:23.234</u>		42	49.916	103.5	55.166	82.2	57.973		2:43.055	168.5
20	46.973	116.0	48.914	91.4	54.077		2:29.964	180.6	43	50.527	108.1	54.681	78.0	1:00.739		2:45.947	171.7
21	46.828	118.3	48.235	88.9	53.081		2:28.144	185.6	44	52.005	101.0	59.742	72.0	1:05.087		2:56.834	163.1
22	44.794	119.9	47.076	95.1	52.969		2:24.839	196.4	45	55.162	102.2	1:01.596	72.0	1:09.138		3:05.896	163.1
23	44.704	127.4	47.027	91.2	52.241		2:23.972	193.9	46								

56 Clarkson-Smithies									Austin Healey 3000								
lap	Sect-1	Speed	Sect-2	Speed	Sect-3	Speed	lap time	Top Speed	lap	Sect-1	Speed	Sect-2	Speed	Sect-3	Speed	lap time	Top Speed
1	54.440	100.9	56.867	77.3	1:01.725		2:53.032	153.2	25	45.085	129.7	46.886	92.2	52.393		2:24.364	189.5
2	51.261	105.5	54.854	82.1	1:00.991		2:47.106	172.8	26	43.458	134.5	45.712	91.3	52.466		2:21.636	199.6
3	50.662	104.4	54.230	81.3	1:00.760		2:45.652	163.4	27	44.104	<u>137.6</u>	45.252	94.4	52.661		2:22.017	192.2
4	50.004	104.9	53.815	84.6	1:00.000		2:43.819	175.6	28	43.475	132.7	45.666	90.4	52.166		2:21.307	200.4
5	49.388	108.7	53.066	79.8	59.908		2:42.362	180.3	29	43.348	134.3	45.141	90.5	52.084		2:20.573	<u>204.5</u>



ALGARVE CLASSIC FESTIVAL 2019

Autódromo Internacional do Algarve

GT & SPORTS CAR CUP GT Pre-1966

31 October - 3 November 2019

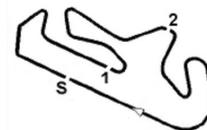
Laps and Sector Times - Race

Autodromo Internacional Algarve - 4652 mtr.

6	49.512	105.2	52.884	77.0	59.073	2:41.469	169.3	30	<u>42.798</u>	129.2	46.464	<u>97.4</u>	52.541	2:21.803	203.0
7	49.285	109.3	51.500	83.9	59.145	2:39.930	180.0	31	43.199	130.9	<u>45.062</u>	89.8	52.144	2:20.405	200.4
8	48.366	113.7	52.660	75.7	59.394	2:40.420	187.2	32	43.357	120.4	46.741	86.7	51.623	2:21.721	202.6
9	48.483	108.7	52.532	76.5	58.273	2:39.288	182.7	33	43.351	133.8	45.094	92.8	51.972	2:20.417	200.7
10	48.991	109.4	52.427	75.9	58.273	2:39.691	182.7	34	43.060	135.8	45.221	87.0	51.921	2:20.202	202.2
11	48.611	109.9	51.636	77.3	57.049	2:37.296	172.8	35	43.581	125.6	46.260	89.0	Pit In	2:28.949	200.7
12	48.725	110.0	51.657	82.6	56.421	2:36.803	179.4	36	Pit Out	119.6	46.312	94.6	52.494	3:48.130	
13	47.635	108.9	51.595	73.9	55.746	2:34.976	190.1	37	43.422	126.8	45.199	92.9	51.847	2:20.468	187.8
14	49.600	114.6	51.033	81.7	57.465	2:38.098	173.1	38	43.259	132.2	45.324	88.4	<u>51.387</u>	<u>2:19.970</u>	183.4
15	47.409	109.9	50.323	84.4	56.825	2:34.557	194.2	39	51.139	101.9	56.491	71.0	1:02.836	2:50.466	156.7
16	46.943	113.6	50.601	75.6	55.296	2:32.840	183.4	40	51.811	101.3	53.644	74.9	58.319	2:43.774	165.9
17	47.294	108.8	51.731	81.6	Pit In	2:43.763	179.7	41	48.528	103.3	49.962	77.0	55.334	2:33.824	172.5
18	Pit Out	115.3	50.698	77.8	57.682	3:39.430		42	45.596	112.7	48.977	80.1	53.411	2:27.984	180.0
19	48.536	120.8	50.229	85.2	57.089	2:35.854	170.9	43	46.542	108.5	48.681	81.1	55.106	2:30.329	186.2
20	46.055	116.6	49.201	85.1	55.709	2:30.965	186.2	44	46.169	111.8	48.481	78.1	56.109	2:30.759	184.9
21	46.228	118.0	48.607	86.3	54.138	2:28.973	190.8	45	46.877	111.5	49.481	80.9	59.347	2:35.705	171.7
22	46.025	120.8	47.957	87.9	54.268	2:28.250	190.8	46	51.826	99.4	55.908	77.1	1:04.041	2:51.775	166.7
23	44.604	128.3	46.510	91.0	52.945	2:24.059	194.2	47	52.404	95.2	56.729	69.8	1:03.472	2:52.605	151.3
24	44.750	124.0	46.727	91.8	53.168	2:24.645	196.0	48							

58 Pangborn-Woods								Austin Healey 3000									
lap	Sect-1	Speed	Sect-2	Speed	Sect-3	Speed	lap time	Top Speed	lap	Sect-1	Speed	Sect-2	Speed	Sect-3	Speed	lap time	Top Speed
1	54.784	106.6	55.471	77.7	1:01.899		2:52.154	154.1	25	45.317	114.8	47.437	84.7	51.863		2:24.617	188.8
2	50.559	108.7	54.358	76.2	1:00.451		2:45.368	187.8	26	43.612	118.3	46.843	89.0	52.027		2:22.482	196.0
3	49.689	114.8	54.535	78.0	1:00.244		2:44.468	175.0	27	44.321	125.6	47.271	91.4	51.775		2:23.367	181.8
4	49.773	112.4	54.457	80.9	59.656		2:43.886	179.4	28	43.208	124.6	46.257	89.3	52.362		2:21.827	202.6
5	49.325	109.0	54.771	80.5	59.569		2:43.665	186.2	29	43.354	121.3	46.277	86.5	51.857		2:21.488	198.5
6	48.719	109.8	54.244	82.9	58.895		2:41.858	192.9	30	43.744	127.2	45.703	88.6	51.977		2:21.424	197.4
7	48.277	113.3	52.584	83.0	58.247		2:39.108	194.6	31	44.239	126.9	45.701	92.4	Pit In		2:31.342	191.8
8	48.071	115.5	52.048	81.4	58.427		2:38.546	196.0	32	Pit Out	<u>131.5</u>	<u>45.490</u>	90.8	<u>51.289</u>		3:22.415	
9	49.183	113.9	52.973	86.4	58.814		2:40.970	181.5	33	43.537	130.1	46.374	89.4	51.393		2:21.304	206.1
10	49.442	118.0	52.003	85.9	58.023		2:39.468	190.8	34	<u>42.816</u>	126.2	46.054	89.6	51.639		<u>2:20.509</u>	205.7
11	48.406	114.5	52.067	80.5	57.369		2:37.842	194.6	35	43.455	125.3	46.149	<u>93.0</u>	51.714		2:21.318	205.3
12	47.554	116.1	51.460	84.4	58.122		2:37.136	194.6	36	43.684	122.6	45.568	91.2	52.342		2:21.594	204.5
13	47.035	118.3	51.851	82.8	57.516		2:36.402	200.7	37	43.037	130.0	46.128	84.7	51.489		2:20.654	204.9
14	48.193	118.8	51.795	74.7	56.893		2:36.881	193.9	38	43.216	129.7	46.905	82.9	52.274		2:22.395	203.0
15	47.282	124.6	50.797	80.4	Pit In		2:43.264	194.2	39	49.143	106.3	56.000	79.0	1:01.729		2:46.872	182.4
16	Pit Out	93.6	53.648	78.6	58.975		3:37.800		40	51.271	108.0	54.935	78.9	59.177		2:45.383	173.9
17	48.288	108.2	51.742	81.6	56.510		2:36.540	174.2	41	47.252	112.7	50.162	80.2	54.901		2:32.315	183.1
18	49.146	110.7	51.241	78.3	56.905		2:37.292	186.5	42	46.222	114.6	50.643	79.6	53.808		2:30.673	185.9
19	49.223	102.3	53.965	75.9	56.051		2:39.239	165.6	43	45.875	116.6	49.034	83.7	54.692		2:29.601	<u>208.5</u>
20	46.731	116.9	53.291	75.3	55.260		2:35.282	179.1	44	46.741	110.3	49.761	85.2	55.143		2:31.645	193.2
21	44.734	118.4	48.687	87.8	53.047		2:26.468	195.7	45	47.718	114.6	48.833	83.0	59.307		2:35.858	180.3
22	44.223	116.9	47.776	82.8	52.508		2:24.507	202.6	46	50.863	108.9	56.060	85.4	1:02.648		2:49.571	170.1
23	44.134	120.3	46.349	90.3	52.468		2:22.951	204.5	47	51.479	111.5	57.259	74.2	1:12.160		3:00.898	162.7
24	44.442	112.1	47.000	84.8	52.708		2:24.150	207.3	48								

61 Orebi Gann-Bell								Morgan +4 SLR									
lap	Sect-1	Speed	Sect-2	Speed	Sect-3	Speed	lap time	Top Speed	lap	Sect-1	Speed	Sect-2	Speed	Sect-3	Speed	lap time	Top Speed
1	56.284	104.0	57.013	78.0	1:03.669		2:56.966	151.7	24	45.675	124.6	49.382	87.9	54.120		2:29.177	196.7
2	53.267	101.9	57.616	75.9	1:03.338		2:54.221	169.3	25	44.751	131.7	<u>46.920</u>	92.5	54.228		2:25.899	198.5
3	52.233	113.8	56.028	76.1	1:03.799		2:52.060	180.0	26	46.750	128.7	48.068	89.0	54.365		2:29.183	178.5
4	51.672	111.6	56.089	76.8	1:01.848		2:49.609	174.8	27	46.924	129.2	47.540	82.0	53.454		2:27.918	<u>201.9</u>
5	51.950	111.8	55.284	79.3	1:01.253		2:48.487	182.7	28	46.894	136.4	47.385	83.4	52.957		2:27.236	197.4
6	51.694	107.6	54.778	79.6	1:00.485		2:46.957	169.5	29	46.786	129.3	47.343	82.8	53.310		2:27.439	186.9
7	50.918	116.6	54.593	80.2	1:00.872		2:46.383	184.3	30	44.578	<u>136.5</u>	47.876	84.0	Pit In		2:34.760	198.9
8	50.734	107.2	54.988	79.8	1:00.992		2:46.714	173.6	31	Pit Out	132.8	48.517	<u>95.8</u>	55.785		3:41.709	
9	50.652	108.9	54.282	77.9	59.974		2:44.908	172.0	32	45.719	132.0	48.354	90.5	52.840		2:26.913	191.8
10	50.089	116.1	53.527	78.0	1:00.503		2:44.119	180.3	33	44.638	128.3	48.774	86.8	54.243		2:27.655	189.5
11	50.294	110.5	55.842	84.0	Pit In		2:54.285	181.5	34	44.874	132.5	48.006	90.5	<u>52.712</u>		2:25.592	194.9
12	Pit Out	101.0	55.465	72.2	59.175		4:59.514		35	<u>44.340</u>	132.2	47.682	94.0	53.243		<u>2:25.265</u>	197.8



ALGARVE CLASSIC FESTIVAL 2019

Autódromo Internacional do Algarve

GT & SPORTS CAR CUP GT Pre-1966

31 October - 3 November 2019

Laps and Sector Times - Race

Autodromo Internacional Algarve - 4652 mtr.

13	49.612	112.6	53.075	80.5	57.742	2:40.429	172.8	36	46.224	121.6	48.107	94.0	53.614	2:27.945	194.6
14	48.539	108.1	53.256	74.3	57.909	2:39.704	188.2	37	47.719	118.9	52.767	85.7	1:03.219	2:43.705	190.5
15	48.274	112.7	52.376	75.8	56.956	2:37.606	183.7	38	52.308	113.8	56.462	79.8	1:04.950	2:53.720	163.1
16	48.981	118.9	50.824	82.0	56.132	2:35.937	186.9	39	53.189	114.4	52.855	81.6	57.201	2:43.245	157.0
17	48.041	107.8	52.175	83.0	56.581	2:36.797	189.1	40	49.170	108.9	51.506	85.7	57.631	2:38.307	179.7
18	46.610	114.0	51.542	78.1	56.470	2:34.622	196.0	41	47.972	120.9	51.029	86.3	56.505	2:35.506	185.2
19	46.752	122.6	50.792	82.9	55.961	2:33.505	186.9	42	47.994	119.2	52.460	87.1	56.694	2:37.148	189.8
20	47.785	107.0	49.889	81.8	56.246	2:33.920	189.8	43	48.924	113.3	52.057	76.7	59.575	2:40.556	184.9
21	46.088	118.4	50.558	79.5	54.068	2:30.714	180.0	44	52.447	107.9	58.156	78.1	1:05.002	2:55.605	167.2
22	46.545	113.8	49.620	83.1	53.332	2:29.497	175.0	45	54.470	105.8	1:00.060	79.6	1:05.468	2:59.998	148.4
23	45.535	126.5	48.053	80.8	53.500	2:27.088	186.9	46							

63 Hudson-Richardson							Austin Healey 3000										
lap	Sect-1	Speed	Sect-2	Speed	Sect-3	Speed	lap time	Top Speed	lap	Sect-1	Speed	Sect-2	Speed	Sect-3	Speed	lap time	Top Speed
1	59.939	83.0	1:00.128	75.5	1:07.889		3:07.956	129.5	22	46.970	121.5	50.127	85.8	55.381		2:32.478	192.2
2	54.291	102.4	57.701	76.6	1:04.964		2:56.956	151.0	23	46.386	127.2	50.450	85.7	55.787		2:32.623	193.2
3	1:04.527	101.7	57.648	81.3	1:05.814		3:07.989	166.9	24	46.200	133.8	50.008	85.2	Pit In		2:41.806	193.5
4	54.269	99.6	57.797	80.7	1:06.293		2:58.359	151.0	25	Pit Out	125.6	51.148	87.4	56.647		3:43.355	
5	53.733	96.5	57.537	78.7	1:04.228		2:55.498	156.3	26	47.453	125.7	49.925	84.2	56.853		2:34.231	181.5
6	52.505	103.1	56.570	79.2	1:03.800		2:52.875	169.3	27	46.730	129.3	49.480	85.9	55.403		2:31.613	189.5
7	55.188	94.4	58.450	76.1	1:05.761		2:59.399	161.7	28	46.952	123.0	50.319	87.7	55.729		2:33.000	183.4
8	54.504	114.8	57.310	82.5	1:04.338		2:56.152	149.2	29	46.861	138.5	50.302	88.7	58.516		2:35.679	184.3
9	54.696	101.7	57.447	83.7	1:04.304		2:56.447	165.4	30	46.407	123.7	49.381	88.0	56.116		2:31.904	192.5
10	53.309	106.9	1:01.786	69.6	1:05.014		3:00.109	170.6	31	46.087	123.0	49.564	89.3	55.113		2:30.764	189.1
11	52.101	109.9	55.594	83.5	1:03.256		2:50.951	162.9	32	46.496	123.3	49.138	90.9	Pit In		2:40.262	187.8
12	51.553	108.2	54.632	78.8	1:03.045		2:49.230	176.2	33	Pit Out	105.0	51.582	89.8	57.432		4:15.319	
13	53.810	94.2	56.870	74.5	1:04.401		2:55.081	169.3	34	46.675	108.7	50.420	87.4	56.736		2:33.831	185.2
14	51.122	104.2	53.947	83.5	Pit In		2:54.029	163.1	35	52.894	108.7	58.686	79.5	1:06.073		2:57.653	160.0
15	Pit Out	102.3	56.753	74.6	1:01.801		4:50.741		36	55.767	114.6	57.113	87.3	1:02.559		2:55.439	152.3
16	51.003	107.5	54.169	79.8	1:00.345		2:45.517	162.7	37	51.036	108.3	54.225	83.6	59.045		2:44.306	172.8
17	49.563	104.2	54.281	80.4	59.676		2:43.520	172.2	38	51.893	100.5	54.179	86.5	1:01.168		2:47.240	177.0
18	49.273	110.4	55.673	75.6	59.536		2:44.482	172.2	39	51.030	119.3	52.362	85.0	1:01.910		2:45.302	157.0
19	50.345	106.2	53.177	82.1	57.864		2:41.386	169.5	40	51.217	115.1	53.214	90.2	1:01.200		2:45.631	163.1
20	48.522	115.3	52.003	84.3	57.002		2:37.527	182.1	41	51.649	112.3	55.962	85.3	1:05.541		2:53.152	169.5
21	46.897	128.7	51.817	84.6	56.612		2:35.326	193.5	42	56.267	103.8	59.999	82.2	1:07.255		3:03.521	137.9

64 Emberson-Wyckham							Morgan Plus 4 SLR										
lap	Sect-1	Speed	Sect-2	Speed	Sect-3	Speed	lap time	Top Speed	lap	Sect-1	Speed	Sect-2	Speed	Sect-3	Speed	lap time	Top Speed
1	55.231	99.1	57.715	78.9	1:01.731		2:54.677	161.0	24	44.534	122.7	47.753	88.9	52.607		2:24.894	196.7
2	51.675	101.2	55.918	76.7	1:01.592		2:49.185	172.2	25	43.880	120.4	47.930	84.7	52.192		2:24.002	198.2
3	50.861	101.4	54.698	81.5	1:02.188		2:47.747	179.4	26	43.532	141.4	46.127	96.9	53.566		2:23.225	201.1
4	50.410	101.3	55.300	72.9	1:00.634		2:46.344	188.8	27	45.927	125.7	47.514	98.1	53.032		2:26.473	178.8
5	50.051	107.7	54.613	73.2	1:00.215		2:44.879	188.2	28	44.692	142.7	46.156	90.5	52.005		2:22.853	193.9
6	49.720	101.4	54.149	79.2	1:00.553		2:44.422	191.8	29	44.352	130.3	45.604	95.2	Pit In		2:31.239	194.9
7	49.805	107.0	53.303	79.0	59.223		2:42.331	190.8	30	Pit Out	119.9	47.286	90.9	52.959		3:48.453	
8	49.775	106.8	53.432	76.6	1:09.892		2:53.099	194.9	31	45.580	115.3	47.196	92.6	51.870		2:24.646	201.5
9	49.629	105.6	53.691	76.5	59.515		2:42.835	191.2	32	44.660	121.6	46.206	92.3	51.664		2:22.530	191.8
10	50.150	106.7	53.718	78.9	59.675		2:43.543	176.8	33	43.568	131.7	46.363	91.8	51.825		2:21.756	201.9
11	49.335	107.7	52.564	82.5	Pit In		2:49.910	190.5	34	43.966	123.0	46.297	95.9	51.286		2:21.549	200.7
12	Pit Out	110.9	53.479	79.3	57.883		3:41.397		35	43.576	122.4	46.492	92.1	51.949		2:22.017	201.9
13	48.119	120.7	51.648	80.8	57.479		2:37.246	180.0	36	45.763	124.6	45.989	94.5	52.216		2:23.968	202.2
14	48.286	117.0	51.695	81.1	57.175		2:37.156	181.5	37	43.443	120.4	45.690	95.2	51.753		2:20.886	201.9
15	47.671	125.0	51.064	79.8	56.492		2:35.227	185.2	38	43.653	141.4	48.949	92.5	56.293		2:28.895	200.4
16	47.620	124.6	51.740	79.4	56.404		2:35.764	178.5	39	50.891	102.2	57.848	82.6	1:02.721		2:51.460	177.9
17	47.201	121.9	50.796	76.5	55.062		2:33.059	184.6	40	51.111	104.2	52.558	83.1	56.586		2:40.255	171.7
18	46.249	116.6	50.782	79.6	56.187		2:33.218	190.5	41	47.100	109.5	49.755	84.0	54.246		2:31.101	196.7
19	46.773	119.7	49.880	81.9	54.698		2:31.351	186.5	42	47.413	107.6	50.326	88.5	54.654		2:32.393	193.2
20	45.682	126.6	48.758	87.1	53.935		2:28.375	192.2	43	47.431	114.3	49.577	87.0	55.872		2:32.880	182.4
21	45.034	132.8	47.704	88.8	53.982		2:26.720	195.3	44	48.192	105.2	50.451	87.9	55.848		2:34.491	181.5
22	45.106	116.1	50.037	84.4	53.997		2:29.140	199.6	45	49.143	107.6	54.923	76.9	1:02.176		2:46.242	184.9
23	44.582	131.2	46.890	88.3	52.640		2:24.112	196.4	46	53.466	100.4	59.086	75.8	1:04.788		2:57.340	159.1

ALGARVE CLASSIC FESTIVAL 2019

Autódromo Internacional do Algarve

GT & SPORTS CAR CUP GT Pre-1966

31 October - 3 November 2019

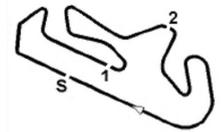
Laps and Sector Times - Race

Autodromo Internacional Algarve - 4652 mtr.

67 Skipworth-Dean-Armstrong								Jaguar E-Type									
lap	Sect-1	Speed	Sect-2	Speed	Sect-3	Speed	lap time	Top Speed	lap	Sect-1	Speed	Sect-2	Speed	Sect-3	Speed	lap time	Top Speed
1	57.389	96.9	58.695	76.1	1:21.946		3:18.030	133.2	23	45.946	123.1	47.188	82.0	52.123		2:25.257	198.5
2	1:07.545	93.8	58.357	70.7	1:03.956		3:09.858	138.6	24	44.624	<u>134.2</u>	47.063	87.2	53.235		2:24.922	195.3
3	53.938	104.2	58.924	71.4	1:03.459		2:56.321	154.1	25	44.206	119.6	46.448	83.5	55.532		2:26.186	201.1
4	53.996	101.9	57.675	72.2	1:04.098		2:55.769	156.3	26	44.888	109.8	47.085	87.5	52.155		2:24.128	195.7
5	52.465	104.5	56.543	78.0	1:04.449		2:53.457	159.5	27	44.356	124.6	<u>45.590</u>	90.8	51.875		2:21.821	200.7
6	52.366	110.7	56.328	76.4	1:02.197		2:50.891	160.5	28	43.269	120.3	45.689	91.4	<u>51.687</u>		<u>2:20.645</u>	<u>206.9</u>
7	53.506	105.2	57.125	75.8	1:03.755		2:54.386	163.1	29	<u>42.882</u>	127.8	46.479	91.4	54.800		2:24.161	206.5
8	52.936	106.7	57.511	69.5	1:03.974		2:54.421	161.7	30	44.643	118.3	46.979	84.7	53.817		2:25.439	204.2
9	52.949	108.3	58.348	72.3	1:05.004		2:56.301	159.5	31	45.794	113.1	46.693	88.3	Pit In		2:35.855	203.0
10	53.454	106.7	57.584	72.8	1:04.943		2:55.981	163.6	32	Pit Out	124.6	49.178	93.6	53.696		3:59.225	
11	53.551	103.8	57.403	71.4	1:02.822		2:53.776	153.2	33	44.689	120.7	47.022	<u>96.3</u>	53.534		2:25.245	201.5
12	52.793	110.7	58.158	69.6	1:03.928		2:54.879	162.4	34	45.173	120.5	47.011	92.5	53.424		2:25.608	180.0
13	53.068	104.9	57.393	73.6	Pit In		<u>3:07.047</u>	165.1	35	44.790	130.8	47.797	90.8	Pit In		2:37.838	188.5
14	Pit Out	98.5	56.689	72.9	1:01.497		<u>4:10.272</u>		36	Pit Out	105.4	58.639	81.7	1:03.573		<u>3:20.424</u>	
15	52.362	106.6	55.203	74.5	Pit In		3:00.505	172.5	37	53.184	111.9	54.467	86.4	58.205		2:45.856	153.6
16	Pit Out	98.0	52.330	77.6	57.877		<u>4:05.578</u>		38	49.178	119.9	50.186	86.1	55.544		2:34.908	188.2
17	48.708	95.7	52.140	85.2	Pit In		<u>2:47.177</u>	175.3	39	48.264	126.3	50.756	87.1	55.812		2:34.832	191.2
18	Pit Out	94.9	49.512	82.3	55.668		<u>3:11.543</u>		40	48.112	129.7	49.261	87.0	54.565		2:31.938	167.4
19	46.150	102.9	49.129	81.9	55.589		2:30.868	184.3	41	47.585	126.9	52.212	91.9	59.187		2:38.984	179.4
20	45.675	106.2	50.111	76.9	54.645		2:30.431	203.4	42	50.200	113.7	55.936	86.9	1:03.892		2:50.028	171.2
21	46.615	110.4	47.800	84.0	53.516		2:27.931	203.8	43	52.940	110.2	57.923	81.4	1:09.031		2:59.894	153.0
22	45.336	112.5	47.156	87.2	52.427		2:24.919	202.2	44								

68 Gordon-Finburgh								Lotus Elite									
lap	Sect-1	Speed	Sect-2	Speed	Sect-3	Speed	lap time	Top Speed	lap	Sect-1	Speed	Sect-2	Speed	Sect-3	Speed	lap time	Top Speed
1	58.000	101.4	58.777	77.8	1:06.097		3:02.874	146.3	23	46.019	120.7	50.042	86.8	55.000		2:31.061	177.6
2	52.755	104.4	58.010	80.4	1:04.277		2:55.042	176.8	24	45.842	122.0	50.338	93.0	53.958		2:30.138	179.4
3	52.301	106.4	58.372	79.2	1:02.636		2:53.309	177.0	25	46.723	120.4	49.002	<u>109.1</u>	54.640		2:30.365	177.3
4	51.764	108.0	55.771	79.2	1:01.571		2:49.106	181.2	26	46.494	130.8	50.266	90.0	Pit In		<u>2:39.654</u>	170.9
5	51.799	104.9	56.170	77.4	1:02.437		2:50.406	178.8	27	Pit Out	116.5	48.445	105.4	58.216		<u>3:52.747</u>	
6	51.546	102.6	57.434	75.2	1:02.794		2:51.774	177.9	28	47.047	127.5	48.649	88.7	54.533		2:30.229	170.9
7	52.710	109.3	57.779	73.0	1:01.696		2:52.185	173.6	29	46.354	130.6	47.870	91.8	53.769		2:27.993	168.5
8	53.329	109.3	58.117	80.2	1:04.911		2:56.357	168.8	30	45.230	<u>133.3</u>	47.232	93.3	54.006		2:26.468	182.1
9	53.917	113.9	56.848	74.6	1:01.996		2:52.761	176.2	31	47.550	127.7	47.682	94.2	53.789		2:29.021	173.9
10	53.842	111.8	56.069	77.2	1:00.263		2:50.174	171.2	32	45.276	125.7	47.797	94.7	<u>53.327</u>		2:26.400	176.5
11	50.741	108.0	55.443	81.9	1:00.003		2:46.187	183.7	33	45.137	127.1	47.868	97.7	53.557		2:26.562	179.7
12	52.395	113.9	54.852	80.5	1:00.800		2:48.047	182.1	34	45.019	130.3	<u>47.175</u>	96.2	54.001		<u>2:26.195</u>	175.3
13	51.864	112.1	53.218	86.3	59.933		2:45.015	175.6	35	45.333	128.4	47.418	97.9	54.002		2:26.753	186.9
14	51.368	115.1	53.348	81.3	1:00.081		2:44.797	177.9	36	<u>44.681</u>	<u>133.3</u>	47.767	91.4	54.196		2:26.644	<u>187.2</u>
15	48.982	115.6	52.249	86.7	1:00.402		2:41.633	182.7	37	50.207	120.7	1:09.866	79.2	1:04.977		3:05.050	184.0
16	48.948	120.4	55.093	84.0	Pit In		<u>2:52.942</u>	184.0	38	53.865	98.7	57.517	78.8	1:02.699		2:54.081	167.2
17	Pit Out	114.8	51.644	94.8	55.655		<u>3:47.093</u>		39	51.206	118.8	52.387	90.3	56.132		2:39.725	165.4
18	47.343	106.1	53.328	94.8	56.239		2:36.910	176.2	40	49.566	111.9	52.213	83.6	56.272		2:38.051	185.2
19	46.791	116.4	50.793	85.2	55.159		2:32.743	177.9	41	48.262	113.7	52.728	85.1	56.522		2:37.512	175.9
20	46.950	115.0	48.673	106.4	54.890		2:30.513	184.0	42	49.024	123.4	51.258	86.5	58.790		2:39.072	173.4
21	45.864	119.6	49.136	98.6	53.866		2:28.866	180.9	43	49.140	116.6	54.170	87.2	1:02.042		2:45.352	173.6
22	46.343	110.3	50.504	92.4	53.490		2:30.337	176.5	44	53.966	110.1	59.242	76.9	1:07.826		3:01.034	159.1

71 Ross-Jones-Hales								Triumph TR4									
lap	Sect-1	Speed	Sect-2	Speed	Sect-3	Speed	lap time	Top Speed	lap	Sect-1	Speed	Sect-2	Speed	Sect-3	Speed	lap time	Top Speed
1	55.254	99.3	55.775	75.2	1:01.310		2:52.339	144.8	25	44.291	118.3	46.131	89.3	52.859		2:23.281	195.3
2	51.773	110.0	54.942	84.4	1:00.407		2:47.122	163.6	26	45.341	115.1	47.824	80.5	52.045		2:25.210	<u>197.8</u>
3	49.924	109.6	53.106	83.5	58.597		2:41.627	172.8	27	44.155	128.3	47.165	78.0	53.059		2:24.379	195.7
4	50.030	115.6	54.117	80.8	59.608		2:43.755	168.8	28	44.202	116.8	46.643	83.1	51.633		2:22.478	196.0
5	49.088	115.1	52.677	88.7	58.573		2:40.338	186.5	29	43.768	120.9	46.851	88.0	51.982		2:22.601	196.7
6	48.530	120.8	52.737	82.9	57.747		2:39.014	190.5	30	44.261	127.5	<u>45.478</u>	89.6	51.837		2:21.576	193.5
7	49.272	108.5	53.105	77.3	58.414		2:40.791	187.2	31	43.919	<u>131.7</u>	45.894	86.9	51.213		<u>2:21.026</u>	197.4



ALGARVE CLASSIC FESTIVAL 2019

Autódromo Internacional do Algarve

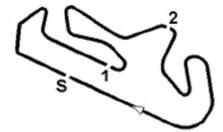
GT & SPORTS CAR CUP GT Pre-1966
31 October - 3 November 2019
Laps and Sector Times - Race
Autodromo Internacional Algarve - 4652 mtr.

8	48.948	112.0	52.922	78.3	59.155	2:41.025	183.4	32	<u>43.533</u>	124.0	46.256	87.9	52.762	2:22.551	197.1
9	48.914	113.9	52.416	83.9	58.368	2:39.698	182.4	33	44.441	116.1	46.830	84.0	52.132	2:23.403	197.4
10	48.893	117.0	52.641	85.2	58.787	2:40.321	190.5	34	43.801	122.4	45.887	88.9	Pit In	<u>2:35.019</u>	195.7
11	49.020	119.1	51.875	82.9	57.154	2:38.049	183.1	35	Pit Out	120.4	46.703	97.9	53.162	<u>3:24.569</u>	
12	48.043	120.1	51.359	91.7	57.704	2:37.106	189.1	36	44.233	129.5	46.132	95.9	52.378	2:22.743	185.9
13	47.783	118.7	51.302	91.4	56.799	2:35.884	190.5	37	43.881	128.0	45.838	<u>111.6</u>	54.155	2:23.874	192.5
14	47.785	108.8	50.768	93.8	Pit In	<u>2:43.553</u>	186.5	38	45.244	127.5	46.511	97.0	52.255	2:24.010	184.6
15	Pit Out	104.3	51.588	80.2	57.348	<u>3:39.226</u>		39	48.890	108.1	54.017	81.0	1:01.539	2:44.446	185.2
16	47.675	111.8	50.368	78.3	55.728	2:33.771	167.7	40	51.635	105.0	54.083	76.9	58.905	2:44.623	163.4
17	47.048	113.9	49.339	79.2	56.016	2:32.403	190.8	41	48.928	111.5	50.410	84.2	55.514	2:34.852	169.0
18	47.468	114.4	49.174	76.0	54.926	2:31.568	190.5	42	46.926	113.9	48.921	85.6	54.698	2:30.545	183.7
19	45.833	110.4	48.081	83.1	53.207	2:27.121	193.5	43	46.888	115.3	49.381	83.6	54.792	2:31.061	188.8
20	45.261	115.6	47.900	80.2	52.926	2:26.087	190.5	44	46.910	120.4	48.703	88.2	54.471	2:30.084	184.3
21	45.702	113.4	47.500	84.8	53.462	2:26.664	192.9	45	46.648	115.3	49.353	83.9	1:09.269	2:45.270	188.8
22	45.344	124.7	47.001	81.9	52.085	2:24.430	192.9	46	51.791	113.8	55.266	84.9	1:02.465	2:49.522	170.6
23	45.061	111.0	47.066	91.3	52.529	2:24.656	194.9	47	51.450	105.5	57.055	72.2	1:02.103	2:50.608	172.8
24	44.548	121.3	46.914	81.2	51.973	2:23.435	194.6	48							

72 Boot-Wilkinson								Jaguar E-Type									
lap	Sect-1	Speed	Sect-2	Speed	Sect-3	Speed	lap time	Top Speed	lap	Sect-1	Speed	Sect-2	Speed	Sect-3	Speed	lap time	Top Speed
1		101.7	55.058	87.0	1:01.876		2:50.562	149.0	15	49.669	113.6	53.590	71.5	Pit In		<u>2:52.539</u>	180.6
2	50.878	105.5	53.425	83.5	1:00.081		2:44.384	173.6	16	Pit Out	92.7	56.970	67.4	59.130		<u>4:10.615</u>	
3	50.430	108.8	54.203	83.2	1:00.083		2:44.716	173.1	17	48.640	105.8	54.243	79.9	57.772		2:40.655	167.7
4	49.129	108.1	54.014	79.7	59.092		2:42.235	175.9	18	48.068	117.3	51.319	78.9	56.800		2:36.187	183.1
5	49.038	108.4	53.835	79.8	59.073		2:41.946	185.6	19	45.414	105.6	50.592	87.6	53.613		2:29.619	191.2
6	49.583	111.8	52.756	87.5	58.967		2:41.306	189.5	20	44.656	110.4	50.000	80.8	53.314		2:27.970	211.4
7	49.019	114.5	52.652	87.2	58.653		2:40.324	195.7	21	45.206	116.0	48.691	83.7	52.719		2:26.616	195.7
8	49.918	106.3	53.073	81.6	58.700		2:41.691	201.9	22	45.123	118.8	48.025	83.5	52.764		2:25.912	197.8
9	48.529	108.2	52.733	79.3	57.917		2:39.179	181.8	23	44.607	113.1	48.348	83.1	51.829		2:24.784	199.6
10	48.567	113.4	53.091	81.2	58.236		2:39.894	182.1	24	44.086	120.7	47.408	85.6	52.511		2:24.005	199.6
11	48.260		52.538	80.5	57.364		2:38.162	186.5	25	43.634	119.7	49.217	79.8	<u>51.569</u>		2:24.420	<u>211.8</u>
12	47.459	118.4	51.592	<u>91.4</u>	57.296		2:36.347	189.1	26	<u>43.623</u>	<u>125.4</u>	<u>47.183</u>	86.0	52.444		<u>2:23.250</u>	206.1
13	48.081	112.5	51.711	80.1	56.903		2:36.695	184.6	27	44.721	124.9	47.738	83.7	57.197		2:29.656	174.5
14	47.870	113.7	50.814	83.4	57.026		2:35.710	189.8	28	49.225	103.4	56.665	79.0	Pit In		<u>2:58.304</u>	184.0

74 Chiles Snr-Chiles Jnr-Garrad								AC Cobra									
lap	Sect-1	Speed	Sect-2	Speed	Sect-3	Speed	lap time	Top Speed	lap	Sect-1	Speed	Sect-2	Speed	Sect-3	Speed	lap time	Top Speed
1		128.4	52.112	<u>88.8</u>	59.328		2:37.514	177.0	9	46.557	122.2	50.805	78.2	55.942		2:33.304	200.7
2	47.785	117.4	51.553	84.8	58.593		2:37.931	193.9	10	46.271	125.1	49.992	84.0	55.628		2:31.891	211.4
3	46.990	122.2	51.798	86.8	58.536		2:37.324	209.7	11	46.286	<u>136.2</u>	50.061	81.8	55.332		2:31.679	206.5
4	47.054	119.7	51.136	85.2	58.561		2:36.751	206.1	12	45.814	113.9	49.986	79.4	54.433		2:30.233	216.9
5	47.278	120.0	51.820	79.6	57.059		2:36.157	213.9	13	45.701	119.7	49.584	83.7	55.155		2:30.440	221.8
6	46.284	125.0	50.663	79.4	56.823		2:33.770	202.6	14	45.094	124.7	50.168	86.1	53.658		2:28.920	210.5
7	46.231	114.9	52.588	80.1	56.159		2:34.978	208.9	15	44.367	121.5	47.944	82.1	<u>52.930</u>		<u>2:25.241</u>	<u>224.5</u>
8	46.098	123.9	50.305	80.7	56.245		2:32.648	208.1	16	<u>44.034</u>	125.6	<u>47.497</u>	85.8	Pit In		<u>2:35.069</u>	206.5

78 Nolte-Stippler								Bizzarrini									
lap	Sect-1	Speed	Sect-2	Speed	Sect-3	Speed	lap time	Top Speed	lap	Sect-1	Speed	Sect-2	Speed	Sect-3	Speed	lap time	Top Speed
1		114.9	52.310	84.4	59.807		2:38.777	182.4	10	46.647	141.7	49.919	85.3	56.198		2:32.764	207.7
2	47.901	120.4	51.135	84.6	59.081		2:38.117	202.2	11	45.457	135.5	49.244	88.9	56.468		2:31.169	211.4
3	46.992	128.0	50.966	86.4	59.046		2:37.004	202.6	12	45.437	127.4	49.838	82.9	55.085		2:30.360	<u>229.3</u>
4	46.906	120.7	51.460	82.0	58.394		2:36.760	202.2	13	45.882	132.5	49.096	88.8	55.801		2:30.779	218.2
5	46.444	128.4	50.382	82.3	57.479		2:34.305	213.0	14	45.364	135.2	48.444	90.2	54.033		2:27.841	211.4
6	46.377	133.3	50.439	86.7	58.228		2:35.044	206.5	15	44.403	137.9	47.736	83.0	53.415		2:25.554	201.5
7	45.844	130.8	50.430	89.0	57.168		2:33.442	206.5	16	44.370	133.0	47.639	<u>91.5</u>	55.183		2:27.192	224.1
8	46.395	136.9	49.907	86.5	57.047		2:33.349	217.3	17	44.001	134.8	46.693	91.1	<u>52.049</u>		<u>2:22.743</u>	209.3
9	45.489	131.7	49.981	84.7	56.838		2:32.308	211.4	18	<u>43.013</u>	<u>143.6</u>	<u>46.541</u>	88.5	Pit In		<u>2:31.881</u>	213.4



ALGARVE CLASSIC FESTIVAL 2019

Autódromo Internacional do Algarve

GT & SPORTS CAR CUP GT Pre-1966

31 October - 3 November 2019

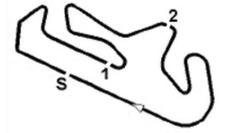
Laps and Sector Times - Race

Autodromo Internacional Algarve - 4652 mtr.

82 Robert Binfield(GB)								Jaguar E-type									
lap	Sect-1	Speed	Sect-2	Speed	Sect-3	Speed	lap time	Top Speed	lap	Sect-1	Speed	Sect-2	Speed	Sect-3	Speed	lap time	Top Speed
1	55.219	93.6	58.202	81.5	1:02.579		2:56.000	162.2	23	45.191	128.9	47.500	87.9	53.938		2:26.629	178.8
2	51.243	98.7	55.935	78.8	1:02.135		2:49.313	176.8	24	45.645	128.3	48.293	82.9	53.636		2:27.574	180.0
3	51.041	101.6	56.508	81.0	1:01.034		2:48.583	182.7	25	45.645	126.2	47.736	93.7	54.876		2:28.257	182.1
4	49.429	121.9	1:02.452	78.5	1:01.156		2:53.037	184.6	26	45.138	127.8	48.552	90.8	54.872		2:28.562	186.5
5	51.110	101.5	55.764	79.2	1:00.657		2:47.531	171.2	27	46.419	120.1	48.274	83.1	53.206		2:27.899	182.7
6	50.023	104.4	53.840	80.0	59.694		2:43.557	178.2	28	44.366	144.8	48.432	79.8	53.992		2:26.790	186.9
7	49.211	106.0	54.186	81.6	59.166		2:42.563	188.8	29	46.760	127.4	47.773	88.0	52.825		2:27.358	181.5
8	49.532	114.4	52.886	84.8	1:01.134		2:43.552	181.5	30	44.196	127.2	47.192	84.8	52.237		2:23.625	187.2
9	49.173	108.3	52.697	82.8	59.501		2:41.371	191.8	31	45.270	126.5	49.654	78.0	54.737		2:29.661	179.7
10	49.498	111.1	53.027	84.6	58.709		2:41.234	189.1	32	44.768	133.2	47.734	85.9	52.818		2:25.320	181.5
11	49.142	109.9	52.927	82.8	58.255		2:40.324	191.2	33	44.634	117.8	47.482	85.1	52.627		2:24.743	190.1
12	48.059	113.3	52.593	81.8	57.171		2:37.823	193.5	34	44.777	133.8	46.688	82.9	52.589		2:24.054	184.0
13	48.274	119.1	51.477	84.2	58.079		2:37.830	190.8	35	44.155	134.3	46.829	81.6	52.871		2:23.855	184.6
14	49.726	108.2	51.595	84.5	56.556		2:37.877	192.2	36	44.689	125.7	47.891	79.1	Pit In		4:40.409	183.7
15	47.505	114.9	51.664	86.6	Pit In		4:51.324	194.2	37	Pit Out	103.7	56.347	81.3	1:01.353		3:15.839	
16	Pit Out	102.3	54.539	80.4	59.096		3:10.929		38	51.535	109.6	52.738	82.3	56.960		2:41.233	169.3
17	50.322	107.8	52.935	78.3	57.653		2:40.910	173.4	39	48.092	104.8	48.894	89.9	53.534		2:30.520	192.9
18	49.729	103.8	53.532	86.5	56.664		2:39.925	166.2	40	47.828	112.7	48.942	89.9	54.481		2:31.251	180.3
19	47.606	112.5	52.540	80.3	56.060		2:36.206	168.2	41	46.383	109.1	47.883	88.2	Pit In		2:36.851	198.2
20	48.047	109.0	50.057	84.9	55.151		2:33.255	176.2	42	Pit Out	94.7	50.292	87.7	57.517		2:56.951	
21	46.614	117.0	50.396	85.9	54.596		2:31.606	179.1	43	48.362	113.6	53.034	86.7	1:00.329		2:41.725	186.5
22	46.524	120.1	49.603	87.0	53.670		2:29.797	179.4	44	50.861	108.4	58.054	78.8	1:02.783		2:51.698	173.4

84 Steve Jones								Lotus Elan									
lap	Sect-1	Speed	Sect-2	Speed	Sect-3	Speed	lap time	Top Speed	lap	Sect-1	Speed	Sect-2	Speed	Sect-3	Speed	lap time	Top Speed
1	54.357	92.4	59.026	65.4	1:04.586		2:57.969	166.7	14	48.460	116.6	51.796	83.6	56.733		2:36.989	178.8
2	52.221	112.4	56.042	73.7	1:02.427		2:50.690	175.3	15	48.758	123.7	50.872	91.1	57.072		2:36.702	185.6
3	51.994	105.6	56.316	75.4	1:01.591		2:49.901	184.3	16	48.723	121.5	50.441	86.6	55.118		2:34.282	183.4
4	51.710	109.1	1:07.099	74.8	1:01.064		2:59.873	172.5	17	57.101	88.7	57.506	86.0	Pit In		3:06.702	153.4
5	52.634	103.6	55.737	76.6	1:01.369		2:49.740	180.0	18	Pit Out	111.2	50.183	85.0	56.223		6:32.125	
6	51.780	99.2	54.604	76.3	1:00.291		2:46.675	181.2	19	55.495	103.9	54.170	92.3	55.467		2:45.132	181.5
7	51.843	103.0	54.765	78.0	59.726		2:46.334	181.5	20	50.737	108.4	58.941	83.5	Pit In		2:58.733	161.7
8	50.972	105.0	54.627	81.2	1:00.767		2:46.366	178.8	21	Pit Out	116.4	47.252	82.5	54.093		11:28.104	
9	51.343	108.5	53.828	77.0	59.687		2:44.858	172.8	22	48.022	115.0	53.558	88.8	Pit In		2:47.304	156.7
10	51.198	109.4	54.306	77.0	59.177		2:44.681	175.9	23	Pit Out	113.4	47.461	85.7	51.754		5:30.700	
11	50.494	114.6	55.082	78.1	1:00.483		2:46.059	176.8	24	48.776	106.3	47.142	85.0	Pit In		2:36.873	165.4
12	50.850	114.5	54.212	84.9	59.054		2:44.116	171.7	25	Pit Out	113.7	46.784	92.5	52.347		5:31.881	
13	50.614	112.4	52.602	82.3	56.924		2:40.140	164.1	26	55.673	109.2	49.386	87.0	Pit In		2:52.855	138.6

86 Pearson-Pearson								Jaguar E-Type									
lap	Sect-1	Speed	Sect-2	Speed	Sect-3	Speed	lap time	Top Speed	lap	Sect-1	Speed	Sect-2	Speed	Sect-3	Speed	lap time	Top Speed
1		106.4	54.180	85.6	1:00.792		2:45.669	157.4	26	41.227	131.1	43.336	89.7	48.599		2:13.162	219.1
2	49.158	107.9	53.318	85.0	1:00.052		2:42.528	170.9	27	41.265	133.8	43.148	92.5	48.545		2:12.958	215.6
3	48.853	108.3	53.657	88.8	58.746		2:41.256	173.1	28	40.502	130.8	43.452	91.9	50.201		2:14.155	217.3
4	47.544	105.8	52.479	89.2	58.381		2:38.404	192.9	29	40.634	133.3	43.766	90.4	48.954		2:13.354	217.3
5	47.378	106.4	51.189	87.6	58.006		2:36.573	192.2	30	40.639	136.0	42.979	93.8	49.058		2:12.676	224.1
6	46.972	110.5	51.107	86.3	57.613		2:35.692	193.5	31	40.825	138.8	42.960	92.9	48.915		2:12.700	223.1
7	46.756	112.0	50.709	94.2	57.370		2:34.835	192.9	32	40.410	132.8	42.982	92.9	48.701		2:12.093	223.1
8	46.319	113.9	50.890	88.0	57.055		2:34.264	198.9	33	40.341	130.8	42.622	96.1	49.344		2:12.307	225.5
9	47.211	118.2	50.778	92.7	57.334		2:35.323	198.5	34	40.317	133.2	42.625	90.0	48.540		2:11.482	227.8
10	46.317	116.0	51.320	82.7	57.117		2:34.754	198.5	35	40.646	125.0	44.384	89.6	50.089		2:15.119	218.2
11	46.720	112.6	52.106	83.0	57.329		2:36.155	197.4	36	41.198	131.9	43.901	88.7	48.650		2:13.749	213.0
12	46.270	113.7	50.592	77.6	55.441		2:32.303	191.8	37	40.872	125.1	43.307	86.9	48.779		2:12.958	214.3
13	45.521	118.3	50.014	84.5	55.510		2:31.045	201.9	38	41.151	129.5	44.305	94.6	Pit In		2:24.978	209.3
14	45.538	123.1	49.572	84.0	54.379		2:29.489	203.4	39	Pit Out	120.9	47.966	91.5	51.741		3:29.740	
15	45.017	125.7	48.508	89.0	54.044		2:27.569	204.9	40	43.485	128.0	45.156	88.2	50.398		2:19.039	186.9
16	44.251	125.0	48.605	86.3	53.607		2:26.463	209.3	41	47.192	114.6	53.829	79.5	1:00.681		2:41.702	205.7
17	44.555	114.8	48.614	86.4	52.658		2:25.827	206.1	42	51.726	111.2	54.224	80.1	58.946		2:44.896	170.6



ALGARVE CLASSIC FESTIVAL 2019

Autódromo Internacional do Algarve

GT & SPORTS CAR CUP GT Pre-1966

31 October - 3 November 2019

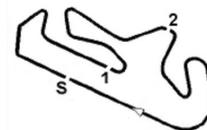
Laps and Sector Times - Race

Autodromo Internacional Algarve - 4652 mtr.

18	44.696	122.3	48.892	80.8	Pit In	2:33.744	199.6	43	48.148	113.1	50.310	72.5	54.206	2:32.664	175.0
19	Pit Out	111.6	48.297	77.5	52.763	3:10.789		44	46.309	123.9	48.283	80.5	52.212	2:26.804	192.2
20	43.367	118.4	47.074	94.5	52.862	2:23.303	210.1	45	46.863	129.0	47.778	76.4	53.900	2:28.541	183.4
21	43.308	113.7	46.889	86.1	51.422	2:21.619	201.9	46	46.689	121.1	48.969	76.7	52.627	2:28.285	178.2
22	42.393	122.4	44.792	93.8	50.428	2:17.613	203.0	47	45.832	122.7	48.577	82.6	55.300	2:29.709	188.2
23	41.292	125.6	43.938	90.5	50.222	2:15.452	221.3	48	48.956	116.4	54.217	71.9	1:01.752	2:44.925	180.3
24	41.523	126.2	43.415	91.9	49.397	2:14.335	223.6	49	51.366	105.7	57.838	82.4	1:04.195	2:53.399	166.7
25	41.556	127.2	43.936	87.5	48.867	2:14.359	224.1	50							

88	Kent-Ward								Jaguar E-Type								
lap	Sect-1	Speed	Sect-2	Speed	Sect-3	Speed	lap time	Top Speed	lap	Sect-1	Speed	Sect-2	Speed	Sect-3	Speed	lap time	Top Speed
1		118.2	52.741	80.2	59.251		2:39.758	163.6	26	40.179	138.8	42.945	96.8	48.240		2:11.364	227.4
2	48.137	109.1	51.894	82.0	58.118		2:38.149	185.2	27	41.981	140.3	42.218	98.5	47.762		2:11.961	210.9
3	46.589	118.8	51.267	83.5	57.452		2:35.308	188.5	28	39.816	144.4	41.978	91.9	<u>47.692</u>		2:09.493	227.8
4	46.875	114.9	51.289	82.7	57.552		2:35.716	198.5	29	40.115	146.1	42.381	91.0	48.873		2:11.369	220.4
5	46.428	116.9	50.771	85.0	57.243		2:34.442	205.7	30	39.714	144.6	41.972	92.3	47.874		2:09.560	225.0
6	46.340	123.1	50.316	85.5	56.863		2:33.519	196.0	31	40.191	146.1	42.045	92.9	48.234		2:10.470	<u>229.3</u>
7	46.332	121.9	50.267	85.5	56.855		2:33.454	196.0	32	40.176	<u>147.7</u>	41.758	94.5	48.178		2:10.112	223.1
8	46.223	120.4	50.325	87.9	56.920		2:33.468	200.7	33	40.031	145.6	<u>41.583</u>	<u>105.7</u>	48.181		2:09.795	223.6
9	46.069	120.7	50.111	87.2	56.640		2:32.820	196.0	34	<u>39.492</u>	146.1	42.122	97.5	48.111		2:09.732	226.4
10	46.170	125.7	49.583	86.8	56.366		2:32.119	202.6	35	40.351	146.9	42.122	93.8	49.419		2:11.892	224.5
11	46.183	127.8	49.110	88.3	56.127		2:31.420	186.5	36	39.682	<u>147.7</u>	41.794	92.2	47.981		<u>2:09.457</u>	226.9
12	45.770	125.0	49.411	88.9	55.762		2:30.943	199.6	37	39.613	137.4	42.523	93.0	47.987		2:10.123	220.4
13	45.883	131.4	48.379	88.4	55.208		2:29.470	203.4	38	40.034	143.8	41.914	94.8	Pit In		<u>2:15.825</u>	227.4
14	44.869	133.0	47.479	88.8	55.069		2:27.417	199.6	39	Pit Out	123.0	43.720	94.4	49.425		<u>3:10.633</u>	
15	44.558	120.7	47.196	85.9	54.001		2:25.755	197.4	40	40.730	129.3	42.895	95.9	49.333		2:12.958	211.4
16	44.121	133.8	46.847	88.7	52.870		2:23.838	206.5	41	40.493	135.7	43.123	92.9	48.492		2:12.108	215.1
17	44.135	122.9	46.633	85.4	Pit In		<u>2:31.620</u>	214.3	42	44.935	118.2	53.073	78.6	58.868		2:36.876	196.7
18	Pit Out	126.5	47.353	89.6	52.184		<u>3:24.829</u>		43	48.009	122.4	51.788	84.8	56.520		2:36.317	190.8
19	44.223	122.4	46.548	89.2	50.642		2:21.413	198.2	44	45.146	131.7	46.910	91.0	51.500		2:23.556	199.6
20	43.084	131.5	44.972	87.2	49.223		2:17.279	204.5	45	43.146	126.0	43.862	95.4	49.271		2:16.279	216.4
21	41.637	134.7	44.969	93.6	48.803		2:15.409	217.7	46	43.222	127.7	44.595	90.0	49.216		2:17.033	213.0
22	42.923	134.3	43.465	94.1	49.088		2:15.476	207.3	47	43.105	128.3	45.361	92.3	50.056		2:18.522	193.2
23	41.248	139.0	43.008	92.3	49.053		2:13.309	218.6	48	44.024	125.9	46.726	92.5	54.998		2:25.748	207.7
24	40.654	135.7	42.890	93.7	48.130		2:11.674	220.4	49	45.950	118.9	51.249	84.0	58.331		2:35.530	204.9
25	40.429	145.4	42.739	97.6	47.967		2:11.135	225.0	50	49.426	113.9	53.040	84.9	1:00.356		2:42.822	189.5

93	Garside-Newall								Lotus Elan GTS Shapcraft								
lap	Sect-1	Speed	Sect-2	Speed	Sect-3	Speed	lap time	Top Speed	lap	Sect-1	Speed	Sect-2	Speed	Sect-3	Speed	lap time	Top Speed
1		99.4	57.473	80.1	1:02.221		2:51.978	148.8	25	41.963	135.7	44.425	89.7	<u>49.354</u>		2:15.742	206.5
2	52.863	113.0	58.008	76.7	1:01.336		2:52.207	164.4	26	41.779	133.2	46.461	95.9	49.375		2:17.615	<u>211.8</u>
3	52.295	100.9	56.149	80.5	1:01.260		2:49.704	165.6	27	42.623	135.8	44.627	89.9	Pit In		<u>2:25.430</u>	209.3
4	51.910	108.7	56.494	78.4	1:00.994		2:49.398	163.9	28	Pit Out	116.1	47.451	83.2	52.648		<u>3:35.694</u>	
5	51.876	110.9	56.167	81.6	1:01.078		2:49.121	176.5	29	44.889	129.8	47.337	74.9	52.687		2:24.913	198.9
6	51.149	117.5	56.832	73.4	1:01.241		2:49.222	177.9	30	44.423	124.6	46.148	92.3	52.363		2:22.934	192.2
7	51.110	108.9	56.733	72.8	1:01.024		2:48.867	175.3	31	43.360	130.9	45.871	92.0	51.836		2:21.067	196.7
8	51.329	110.4	55.963	77.7	Pit In		<u>2:59.124</u>	169.5	32	43.415	132.4	45.615	97.9	51.544		2:20.574	193.5
9	Pit Out	112.9	52.768	80.4	58.041		<u>3:56.793</u>		33	43.052	128.4	45.554	92.1	51.440		2:20.046	198.5
10	49.701	123.1	51.048	84.6	56.897		2:37.646	180.0	34	42.934	<u>139.0</u>	45.703	92.4	50.938		2:19.575	195.7
11	46.959	128.7	50.666	78.8	Pit In		<u>2:41.004</u>	201.5	35	43.110	123.7	45.772	<u>101.5</u>	51.530		2:20.412	196.7
12	Pit Out	123.0	50.252	87.7	55.955		<u>3:03.341</u>		36	43.055	136.0	44.938	100.7	51.479		2:19.472	196.0
13	46.775	130.1	49.003	90.7	55.965		2:31.743	188.8	37	42.824	<u>139.0</u>	44.485	99.5	50.717		2:18.026	196.4
14	45.122	131.7	49.499	85.9	55.341		2:29.962	207.7	38	43.328	128.4	45.125	95.7	51.281		2:19.734	197.1
15	46.169	125.7	49.483	79.9	54.660		2:30.312	203.0	39	46.660	113.7	53.132	81.8	1:02.876		2:42.668	173.9
16	45.473	128.7	48.083	78.1	53.332		2:26.888	194.2	40	52.209	113.8	55.896	79.1	1:01.587		2:49.692	173.6
17	45.761	129.7	48.276	78.1	52.372		2:26.409	202.2	41	52.134	117.3	52.467	77.7	57.292		2:41.893	173.4
18	44.913	130.9	46.987	85.6	51.571		2:23.471	196.0	42	47.308	118.0	49.576	84.6	55.808		2:32.692	186.9
19	43.408	128.7	46.286	89.3	51.063		2:20.757	210.4	43	47.517	119.3	50.980	87.4	57.309		2:35.806	167.7
20	43.394	126.0	45.650	91.0	50.105		2:19.149	210.1	44	47.663	122.0	48.970	90.5	54.847		2:31.480	193.5
21	44.920	126.5	45.563	96.3	51.343		2:21.826	207.3	45	47.433	125.0	50.144	87.4	1:00.852		2:38.429	168.8
22	<u>41.757</u>	128.3	44.893	91.0	49.741		2:16.391	<u>211.8</u>	46	52.397	115.0	57.465	77.4	1:03.555		2:53.417	171.7


ALGARVE CLASSIC FESTIVAL 2019

Autódromo Internacional do Algarve

GT & SPORTS CAR CUP GT Pre-1966

31 October - 3 November 2019

Laps and Sector Times - Race

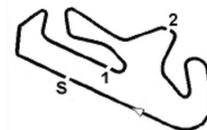
Autodromo Internacional Algarve - 4652 mtr.

23	42.038	129.5	<u>43.682</u>	97.9	49.762	<u>2:15.482</u>	209.7	47	54.740	104.9	58.134	73.2	1:05.415	2:58.289	160.7
24	42.560	131.1	44.550	90.4	49.496	2:16.606	210.5	48							

95 Gans-Ferrão								Lotus Elan									
lap	Sect-1	Speed	Sect-2	Speed	Sect-3	Speed	lap time	Top Speed	lap	Sect-1	Speed	Sect-2	Speed	Sect-3	Speed	lap time	Top Speed
1		102.8	56.208	79.6	1:00.753		2:46.869	162.9	25	41.618	128.6	43.170	93.3	49.219		2:14.007	213.9
2	50.547	97.7	55.328	77.9	1:00.222		2:46.097	177.0	26	42.317	131.5	43.134	87.9	48.579		2:14.030	212.6
3	50.659	102.1	54.274	75.8	1:00.187		2:45.120	193.5	27	41.409	131.9	43.391	89.4	49.411		2:14.211	214.7
4	49.658	108.9	53.863	79.9	59.227		2:42.748	187.8	28	42.177	130.8	44.533	92.5	48.721		2:15.431	198.2
5	48.979	103.2	54.347	78.7	59.069		2:42.395	198.2	29	41.328	130.1	42.769	93.7	49.104		<u>2:13.201</u>	212.6
6	50.115	101.3	53.932	79.8	58.331		2:42.378	186.5	30	41.092	129.8	42.880	91.5	49.395		2:13.367	217.3
7	48.946	107.9	53.787	81.3	57.731		2:40.464	186.2	31	41.167	131.4	<u>42.425</u>	96.5	50.294		2:13.886	216.9
8	48.558	110.7	52.960	81.4	58.679		2:40.197	180.6	32	41.947	131.7	44.508	90.8	48.736		2:15.191	208.1
9	48.478	107.6	52.982	78.4	57.549		2:39.009	190.5	33	42.574	129.5	43.136	86.6	48.660		2:14.370	216.9
10	48.679	107.1	53.463	81.5	58.009		2:40.151	175.9	34	42.334	<u>133.3</u>	42.845	94.1	49.188		2:14.367	216.4
11	48.247	109.5	52.960	77.4	56.309		2:37.516	180.9	35	<u>41.033</u>	126.9	44.124	<u>96.9</u>	50.793		2:15.950	<u>220.0</u>
12	48.626	101.9	52.491	78.4	56.215		2:37.332	178.8	36	41.580	121.9	43.791	87.8	<u>48.455</u>		2:13.826	209.7
13	47.741	103.3	51.586	85.2	55.837		2:35.164	175.6	37	41.583	131.7	43.064	88.5	Pit In		<u>2:22.133</u>	206.5
14	48.156	110.2	51.530	83.6	54.965		2:34.651	192.5	38	Pit Out	132.0	44.337	87.4	49.356		<u>3:23.080</u>	
15	46.533	106.7	50.407	86.3	54.071		2:31.011	195.3	39	42.124	127.7	43.963	84.2	48.675		2:14.762	203.0
16	46.158	110.7	49.670	83.1	53.752		2:29.580	198.9	40	43.185	109.0	49.717	83.9	1:00.240		2:33.142	198.9
17	45.254	107.1	48.915	84.4	52.572		2:26.741	205.3	41	51.403	104.7	1:00.896	77.0	58.567		2:50.866	173.6
18	45.183	96.8	49.747	75.3	Pit In		<u>2:38.353</u>	211.4	42	48.966	98.8	51.762	77.5	53.362		2:34.090	173.6
19	Pit Out	100.0	48.308	84.4	51.403		<u>3:37.045</u>		43	45.619	105.6	48.707	76.3	50.951		2:25.277	188.8
20	43.967	117.0	45.974	84.8	49.683		2:19.624	199.3	44	45.174	108.7	48.795	84.4	51.564		2:25.533	189.8
21	42.713	115.5	46.671	85.4	51.806		2:21.190	216.0	45	46.840	114.0	47.667	86.4	50.396		2:24.903	181.5
22	42.500	116.8	44.582	88.6	48.988		2:16.070	200.7	46	46.909	108.8	50.309	84.3	54.494		2:31.712	184.3
23	42.842	123.6	45.686	88.5	48.600		2:17.128	211.8	47	49.232	101.2	54.214	73.5	1:00.516		2:43.962	181.2
24	42.589	129.2	44.080	85.9	49.021		2:15.690	215.1	48	52.852	100.3	57.353	76.2	1:02.949		2:53.154	166.9

98 Bond-Gray-Fell								Lotus Elan 26R									
lap	Sect-1	Speed	Sect-2	Speed	Sect-3	Speed	lap time	Top Speed	lap	Sect-1	Speed	Sect-2	Speed	Sect-3	Speed	lap time	Top Speed
1	56.226	95.8	57.150	76.2	1:04.317		2:57.693	135.2	24	44.385	133.2	47.271	96.4	53.611		2:25.267	206.9
2	52.364	96.6	56.326	75.1	1:03.386		2:52.076	163.9	25	44.044	147.7	46.143	94.5	53.155		2:23.342	201.1
3	51.923	97.1	56.687	76.2	1:02.813		2:51.423	165.6	26	44.128	146.5	46.393	94.1	57.162		2:27.683	197.4
4	51.655	115.6	56.800	79.5	1:02.533		2:50.988	147.7	27	44.616	135.2	45.799	<u>99.4</u>	52.606		2:23.021	184.0
5	52.983	98.3	56.395	79.0	1:01.315		2:50.693	156.7	28	43.861	135.0	45.766	96.9	51.993		2:21.620	208.5
6	50.932	104.0	55.209	75.8	1:01.108		2:47.249	165.6	29	43.937	146.9	45.547	97.1	52.964		2:22.448	210.5
7	50.689	110.8	54.550	81.6	1:02.163		2:47.402	174.8	30	<u>42.798</u>	<u>155.4</u>	45.288	83.0	<u>51.826</u>		<u>2:19.912</u>	<u>211.4</u>
8	50.850	113.9	54.309	85.9	1:02.029		2:47.188	165.9	31	42.872	144.0	<u>45.044</u>	92.5	Pit In		<u>2:28.528</u>	<u>211.4</u>
9	50.810	104.2	53.629	87.4	1:00.177		2:44.616	166.4	32	Pit Out	119.9	48.249	92.7	54.292		<u>3:37.374</u>	
10	49.971	118.6	53.590	85.3	1:00.354		2:43.915	183.1	33	45.527	108.8	48.386	87.3	53.380		2:27.293	180.0
11	50.151	115.1	56.956	74.7	59.260		2:46.367	172.2	34	46.936	124.6	47.148	95.2	54.227		2:28.311	178.5
12	49.274	112.6	53.732	75.4	Pit In		<u>2:50.756</u>	175.3	35	45.088	115.1	47.921	85.6	53.329		2:26.338	183.4
13	Pit Out	107.5	55.814	89.0	1:00.465		<u>3:58.006</u>		36	46.333	115.1	48.635	85.9	54.439		2:29.407	186.5
14	49.699	116.6	52.988	84.7	57.778		2:40.465	168.0	37	47.953	116.8	48.917	84.0	Pit In		<u>2:39.928</u>	150.2
15	48.149	122.3	53.112	85.5	57.746		2:39.007	173.1	38	Pit Out	101.9	1:00.031	73.9	1:05.345		<u>3:28.683</u>	
16	47.707	125.3	51.392	89.6	58.775		2:37.874	180.9	39	55.553	106.6	56.522	76.2	1:00.646		2:52.721	151.5
17	48.216	128.6	50.413	83.6	56.463		2:35.092	178.2	40	49.192	110.8	52.709	87.2	57.710		2:39.611	156.5
18	47.210	131.1	50.033	83.8	55.773		2:33.016	188.8	41	49.913	106.2	51.993	82.9	57.092		2:38.998	168.8
19	47.105	121.5	50.016	88.0	54.967		2:32.088	194.9	42	49.953	111.1	54.273	82.2	56.605		2:40.831	173.1
20	46.885	132.7	48.579	89.6	54.305		2:29.769	201.1	43	51.477	115.6	55.440	83.8	58.577		2:45.494	157.2
21	44.399	130.9	48.430	88.2	53.162		2:25.991	205.7	44	51.961	109.4	57.563	82.3	1:05.593		2:55.117	155.8
22	44.801	136.9	48.156	95.6	53.853		2:26.810	207.3	45	58.069	95.2	1:01.558	78.9	1:08.070		3:07.697	132.5
23	44.507	138.6	47.147	90.0	53.328		2:24.982	199.3	46								

121 Cottingham-Bryant								AC Cobra									
lap	Sect-1	Speed	Sect-2	Speed	Sect-3	Speed	lap time	Top Speed	lap	Sect-1	Speed	Sect-2	Speed	Sect-3	Speed	lap time	Top Speed
1	115.9	52.339	83.7	59.559			2:38.143	179.1	26	40.821	133.2	43.551	94.4	49.367		2:13.739	204.9
2	47.710	111.8	52.468	82.0	59.116		2:39.294	189.1	27	40.827	137.2	42.536	99.5	48.214		2:11.577	206.1



ALGARVE CLASSIC FESTIVAL 2019
Autódromo Internacional do Algarve

GT & SPORTS CAR CUP GT Pre-1966

31 October - 3 November 2019

Laps and Sector Times - Race

Autodromo Internacional Algarve - 4652 mtr.

3	46.999	125.4	52.002	81.0	58.188	2: 37.189	196.0	28	40.162	138.8	42.288	96.2	48.271	2: 10.721	213.4
4	47.475	112.3	51.298	84.8	58.048	2: 36.821	201.9	29	40.020	136.2	43.001	90.8	49.561	2: 12.582	211.8
5	46.739	116.1	51.333	83.3	57.625	2: 35.697	193.9	30	40.266	139.5	41.934	98.8	48.064	2: 10.264	201.5
6	46.226	118.9	50.500	85.2	56.984	2: 33.710	199.6	31	40.417	131.2	42.672	98.5	48.152	2: 11.241	213.9
7	46.074	116.6	51.621	79.2	56.630	2: 34.325	199.6	32	39.804	140.6	41.758	95.2	48.408	2: 09.970	214.7
8	45.906	114.5	49.877	83.6	56.564	2: 32.347	200.4	33	39.894	141.0	42.010	98.8	48.790	2: 10.694	213.0
9	45.860	121.9	49.919	83.1	56.019	2: 31.798	197.4	34	39.743	140.4	41.896	97.0	47.927	2: 09.566	<u>228.8</u>
10	46.719	130.6	50.783	83.0	55.614	2: 33.116	196.4	35	39.810	136.4	42.390	95.1	49.897	2: 12.097	222.7
11	46.055	127.2	49.167	85.8	55.692	2: 30.914	204.9	36	39.827	139.0	41.891	95.4	<u>47.866</u>	2: 09.584	211.4
12	45.921	119.7	49.784	81.9	54.608	2: 30.313	209.7	37	<u>39.519</u>	139.2	42.427	101.3	48.332	2: 10.278	214.3
13	46.024	119.9	49.235	85.2	53.778	2: 29.037	213.9	38	39.542	138.6	<u>41.535</u>	95.4	48.050	<u>2: 09.127</u>	221.3
14	44.449	126.5	47.412	85.3	53.271	2: 25.132	207.7	39	39.692	138.3	42.650	94.7	47.957	2: 10.299	219.5
15	44.106	122.0	47.281	87.7	53.838	2: 25.225	211.8	40	39.959	123.3	42.337	95.0	Pit In	2: 18.096	210.9
16	43.856	128.0	47.122	85.6	52.760	2: 23.738	213.4	41	Pit Out	132.4	42.450	93.5	49.402	<u>3: 05.135</u>	
17	43.315	127.4	47.587	84.5	52.840	2: 23.742	213.9	42	45.299	120.0	52.856	82.1	59.356	2: 37.511	190.1
18	43.761	124.1	46.528	81.9	53.569	2: 23.858	216.4	43	48.313	113.0	52.353	83.1	57.534	2: 38.200	172.8
19	43.360	125.0	46.121	78.4	Pit In	2: 28.040	208.5	44	45.943	125.9	47.071	81.7	51.838	2: 24.852	190.8
20	Pit Out	118.3	45.901	95.6	50.985	<u>3: 12.175</u>		45	42.701	120.1	44.458	92.6	49.519	2: 16.678	210.5
21	43.244	123.0	44.827	95.6	49.822	2: 17.893	185.9	46	43.008	127.4	45.668	80.5	49.546	2: 18.222	212.6
22	41.929	128.9	43.801	102.6	49.060	2: 14.790	200.0	47	43.101	130.6	45.604	93.6	49.690	2: 18.395	200.0
23	41.107	133.5	44.092	<u>104.7</u>	48.529	2: 13.728	203.8	48	43.683	124.9	47.166	83.9	55.269	2: 26.118	202.2
24	41.295	131.7	42.856	101.3	48.290	2: 12.441	207.3	49	45.308	123.3	51.424	84.5	58.900	2: 35.632	205.7
25	40.473	135.7	43.286	100.8	48.346	2: 12.105	216.9	50	48.287	117.9	53.142	81.6	1: 00.363	2: 41.792	192.2